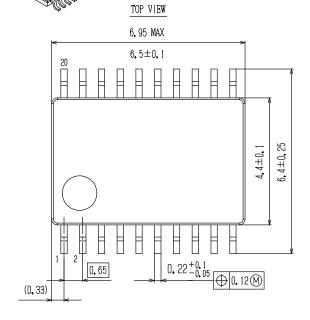
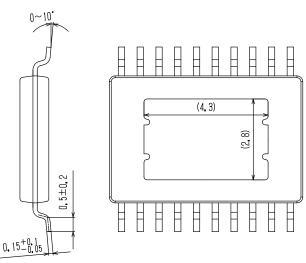
## TSSOP20 4.4x6.5 / TSSOP20J (225 mil) CASE 948AZ **ISSUE A**

SIDE VIEW

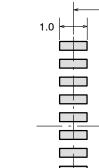
**DATE 23 OCT 2013** 

BOTTOM VIEW





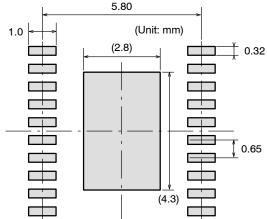
## **SOLDERING FOOTPRINT\***



¥

۷,

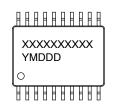
 $08_{-0.05}^{+0.1}$ 



## **GENERIC MARKING DIAGRAM\***

□ 0.10

SIDE VIEW



XXXXX = Specific Device Code

Y = Year

M = Month

DDD = Additional Traceability Data

\*This information is generic. Please refer to device data sheet for actual part marking. Pb-Free indicator, "G" or microdot " ■", may or may not be present.

- NOTES: 1. The measurements are not to guarantee but for reference only.
  - 2. Please take appropriate action to design the actual Exposed Die Pad and Fin portion.
  - 3. After setting, verification on the product must be done. (Although there are no recommended design for Exposed Die Pad and Fin portion Metal mask and shape for Through-Hole pitch (Pitch & Via etc), checking the soldered joint condition and reliability verification of soldered joint will be needed. Void • gradient • insufficient thickness of soldered joint or bond degradation could lead to IC destruction because thermal conduction to substrate becomes poor.)
  - \*For additional information on our Pb-Free strategy and soldering details, please download the ON Semiconductor Soldering and Mounting Techniques Reference Manual, SOLDERRM/D.

DOCUMENT NUMBER:	98AON67115E	Electronic versions are uncontrolled except when accessed directly from the Document Repository. Printed versions are uncontrolled except when stamped "CONTROLLED COPY" in red.	
DESCRIPTION:	TSSOP20 4.4X6.5 / TSSOP20J (225 MIL)		PAGE 1 OF 1

ON Semiconductor and unare trademarks of Semiconductor Components Industries, LLC dba ON Semiconductor or its subsidiaries in the United States and/or other countries. ON Semiconductor reserves the right to make changes without further notice to any products herein. ON Semiconductor makes no warranty, representation or guarantee regarding the suitability of its products for any particular purpose, nor does ON Semiconductor assume any liability arising out of the application or use of any product or circuit, and specifically disclaims any and all liability, including without limitation special, consequential or incidental damages. ON Semiconductor does not convey any license under its patent rights nor the rights of others.