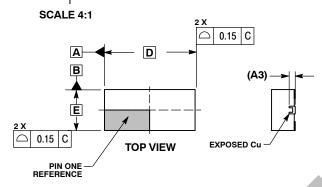
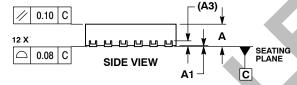
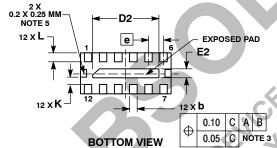
## WDFN12, 3.0x1.35x0.75 CASE 506BB

**DATE 17 DEC 2019** 

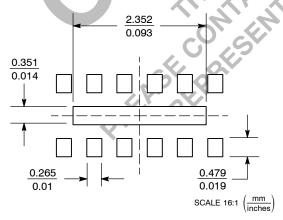








## **SOLDERING FOOTPRINT**



\*For additional information on our Pb-Free strategy and soldering details, please download the ON Semiconductor Soldering and Mounting Techniques Reference Manual, SOLDERRM/D.

## NOTES:

- DIMENSIONING AND TOLERANCING PER ASME Y14.5M, 1994.
- A SWE 114-3W, 1994.

  2. CONTROLLING DIMENSION: MILLIMETER.

  3. DIMENSION & APPLIES TO PLATED TERMINAL AND IS MEASURED BETWEEN 0.25 AND 0.30 MM FROM TERMINAL.
- COPLANARITY APPLIES TO THE EXPOSED PAD AS WELL AS THE TERMINALS.
- EXPOSED PADS CONNECTED TO DIE FLAG. USED AS TEST CONTACTS.

	MILLIMETERS		
DIM	MIN	MAX	
Α	0.70	0.80	
A1	0.00	0.05	
А3	0.20 REF		
b	0.18	0.30	
D	3.00 BSC		
D2	2.10	2.30	
Е	1.35 BSC		
E2	0.20	0.40	
e	0.50 BSC		
K	0.20		
5	0.20	0.40	

## **GENERIC** MARKING DIAGRAM\*



= Specific Device Code XXXX

= Month

G or ■ = Pb-Free Package

\*This information is generic. Please refer to device data sheet for actual part marking. Pb-Free indicator, "G" or microdot " ■", may or may not be present.

STYLE 1:
PIN 1. ANODE 1
2. ANODE 2
3. ANODE 3
4. ANODE 4
5. ANODE 6
6. ANODE 6
7. ANODE 7 8. ANODE 8 9. ANODE 9 10. ANODE 10 11. ANODE 11 12. ANODE 12

DESCRIPTION:	WDFN12, 3.0x1.35x0.75, 0.5 MM PITCH		PAGE 1 OF 2
NEW STANDARD:		"CONTROLLED COPY" in red.	
STATUS:	ON SEMICONDUCTOR STANDARD	accessed directly from the Document versions are uncontrolled except	, ,
DOCUMENT NUMBER:	98AON23129D	Electronic versions are uncontrolle	



DOCU	MENT	NUN	IBER:
10A8 <sub>2</sub>	12312	9D	

PAGE 2 OF 2

ICCLIE	DEVICION	DATE
ISSUE	REVISION	DATE
0	RELEASED FOR PRODUCTION. REQ. BY A. TAM.	26 JUL 2006
Α	OBSOLETED.	17 DEC 2019
		A.
		Ko.
		12
	SO all all	
	00 50	
	15 of all	
	110,11,10,	
	(6, 6)	
	THE TANK THE	
	4043	
	S SY	
	Chronia de la companya della company	

ON Semiconductor and are registered trademarks of Semiconductor Components Industries, LLC (SCILLC). SCILLC reserves the right to make changes without further notice to any products herein. SCILLC makes no warranty, representation or guarantee regarding the suitability of its products for any particular purpose, nor does SCILLC assume any liability arising out of the application or use of any product or circuit, and specifically disclaims any and all liability, including without limitation special, consequential or incidental damages. "Typical" parameters which may be provided in SCILLC data sheets and/or specifications can and do vary in different applications and actual performance may vary over time. All operating parameters, including "Typicals" must be validated for each customer application by customer's technical experts. SCILLC does not convey any license under its patent rights nor the rights of others. SCILLC products are not designed, intended, or authorized for use as components in systems intended for surgical implant into the body, nes patern rights for the rights of others. Solitto products are not designed, interfaced or surface as components in systems interded for surgical implant into the body, or other applications intended to support or sustain life, or for any other application in which the failure of the SCILLC product could create a situation where personal injury or death may occur. Should Buyer purchase or use SCILLC products for any such unintended or unauthorized application, Buyer shall indemnify and hold SCILLC and its officers, employees, subsidiaries, affiliates, and distributors harmless against all claims, costs, damages, and expenses, and reasonable attorney fees arising out of, directly or indirectly, any claim of personal injury or death associated with such unintended or unauthorized use, even if such claim alleges that SCILLC was negligent regarding the design or manufacture of the part. SCILLC is an Equal Opportunity/Affirmative Action Employer. This literature is subject to all applicable copyright laws and is not for resale in any manner.

© Semiconductor Components Industries, LLC, 2006 Case Outline Number: July, 2006 - Rev. 010 506BB