ON Semiconductor

Is Now



To learn more about onsemi™, please visit our website at www.onsemi.com

onsemi and ONSEMI. and other names, marks, and brands are registered and/or common law trademarks of Semiconductor Components Industries, LLC dba "onsemi" or its affiliates and/or subsidiaries in the United States and/or other countries. onsemi owns the rights to a number of patents, trademarks, copyrights, trade secrets, and other intellectual property. A listing of onsemi product/patent coverage may be accessed at www.onsemi.com/site/pdf/Patent-Marking.pdf. onsemi reserves the right to make changes at any time to any products or information herein is provided "as-is" and onsemi makes no warranty, representation or guarantee regarding the accuracy of the information, product features, availability, functionality, or suitability of its products for any particular purpose, nor does onsemi assume any liability arising out of the application or use of any product or circuit, and specifically disclaims any and all liability, including without limitation special, consequential or incidental damages. Buyer is responsible for its products and applications using onsemi products, including compliance with all laws, regulations and safety requirements or standards, regardless of any support or applications information provided by onsemi. "Typical" parameters which may be provided in onsemi data sheets and/ or specifications can and do vary in different applications and actual performance may vary over time. All operating parameters, including "Typicals" must be validated for each customer application by customer's technical experts. onsemi does not convey any license under any of its intellectual property rights nor the rights of others. onsemi products are not designed, intended, or authorized for use as a critical component in life support systems or any FDA Class 3 medical devices or medical devices with a same or similar classification in a foreign jurisdiction or any devices intended for implantation in the human body. Should Buyer purchase or use onsemi products for any such unintended or unauthorized application,

Bipolar Power Transistors 100 V, 3.0 A, Low V_{CE(sat)} NPN Transistor

NSV1C301CT

ON Semiconductor's e^2 PowerEdge family of low $V_{CE(sat)}$ transistors are surface mount devices featuring ultra-low saturation voltage, $V_{CE(sat)}$, and high current gain capability. These are designed for use in lower voltage, high speed switching applications where affordable efficient energy control is important.

Housed in an ultra slim LFPAK4 5x6 package, typical applications are DC-DC converters and power management in portable and battery powered products such as cellular and cordless phones, digital cameras and MP3 players where PCB space is at a premium. The LFPAK4 5x6 package also contains wettable flanks which are a requirement for the automotive industry's optical inspection methods that are implemented in end applications such as air bag deployment, powertrain control units, and instrument clusters.

Features

- Complement to NSV1C300CT
- Ultra-slim LFPAK4 Package (5 x 6 mm) with Wettable Flanks
- NSV Prefix for Automotive and Other Applications Requiring Unique Site and Control Change Requirements; AEC-Q101 Qualified and PPAP Capable
- These Devices are Pb-Free, Halogen Free/BFR Free and are RoHS Compliant

MAXIMUM RATINGS (T_C = 25°C unless otherwise noted)

Rating	Symbol	Value	Unit
Collector-Emitter Voltage	V _{CEO}	100	Vdc
Collector-Base Voltage	V _{CBO}	140	Vdc
Emitter-Base Voltage	V _{EB}	6.0	Vdc
Base Current – Continuous	I _B	0.5	Adc
Collector Current - Continuous	Ic	3.0	Adc
Collector Current - Peak	I _{CM}	6.0	Α
Total Power Dissipation Total P _D @ T _A = 25°C (Note 1) Total P _D @ T _A = 25°C (Note 2)	P _D	5.0 1.0	W
Operating and Storage Junction Temperature Range	T _J , T _{stg}	-55 to +150	°C

Stresses exceeding those listed in the Maximum Ratings table may damage the device. If any of these limits are exceeded, device functionality should not be assumed, damage may occur and reliability may be affected.

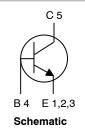
- 1. Mounted on 1" sq. (645 sq. mm) Collector pad on FR-4 bd material.
- 2. Mounted on 0.012" sq. (7.6 sq. mm) Collector pad on FR-4 bd material.



ON Semiconductor®

www.onsemi.com

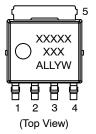
NPN TRANSISTOR 3.0 AMPERES 100 VOLTS





LFPAK4 5x6 CASE 760AB

MARKING DIAGRAM



XXXXXX = Specific Device Code
A = Assembly Location
LL = Wafer Lot

 LL
 = Wafer Lot

 Y
 = Year

 W
 = Work Week

ORDERING INFORMATION

See detailed ordering and shipping information in the package dimensions section on page 2 of this data sheet.

ORDERING INFORMATION

Device	Package	Shipping [†]
NSS1C301CTWG	LFPAK4 5x6 (Pb-Free)	3,000 / Tape & Reel
NSV1C301CTWG*	LFPAK 5x6 (Pb-Free)	3,000 / Tape & Reel

[†]For information on tape and reel specifications, including part orientation and tape sizes, please refer to our Tape and Reel Packaging Specifications Brochure, BRD8011/D.

THERMAL CHARACTERISTICS

Characteristic	Symbol	Max	Unit
Thermal Resistance, Junction-to-Case Junction-to-Ambient on 1" sq. (645 sq. mm) Collector pad on FR-4 bd material Junction-to-Ambient on 0.012" sq. (7.6 sq. mm) Collector pad on FR-4 bd material	$egin{array}{c} {\sf R}_{ heta {\sf JA}} \ {\sf R}_{ heta {\sf JA}} \end{array}$	40 120	°C/W

ELECTRICAL CHARACTERISTICS (T_A = 25°C unless otherwise noted)

Characteristic	Symbol	Min	Тур	Max	Unit
OFF CHARACTERISTICS					
Collector – Emitter Breakdown Voltage (I _C = 10 mA, I _B = 0)	V _{(BR)CEO}	100	-	-	V
Collector – Base Breakdown Voltage (I _C = 0.1 mA, I _E = 0)	V _(BR) CBO	140	-	-	V
Emitter – Base Breakdown Voltage ($I_E = 0.1 \text{ mA}, I_C = 0$)	V _{(BR)EBO}	6.0	-	-	V
Collector Cutoff Current (V _{CB} = 140 V, I _E = 0)	I _{CBO}	-	-	0.1	μΑ
Emitter Cutoff Current (V _{EB} = 6.0 V)	I _{EBO}	-	-	0.1	μΑ
ON CHARACTERISTICS					
DC Current Gain (Note 3) $ \begin{aligned} &(I_C = 0.1 \text{ A, } V_{CE} = 2.0 \text{ V}) \\ &(I_C = 0.5 \text{ A, } V_{CE} = 2.0 \text{ V}) \\ &(I_C = 1.0 \text{ A, } V_{CE} = 2.0 \text{ V}) \\ &(I_C = 3.0 \text{ A, } V_{CE} = 2.0 \text{ V}) \end{aligned} $	h _{FE}	200 200 120 80	- - - -	- - 500 -	-
	V _{CE(sat)}	- - - -	0.015 0.045 0.080 0.115	0.050 0.090 0.150 0.250	V
Base – Emitter Saturation Voltage (Note 3) (I _C = 1.0 A, I _B = 0.1 A)	V _{BE(sat)}	-	-	1.0	V
Base – Emitter Turn–on Voltage (Note 3) (I _C = 1.0 A, V _{CE} = 2.0 V)	V _{BE(on)}	-	-	0.90	V
Cutoff Frequency (I _C = 500 mA, V _{CE} = 10 V, f = 100 MHz)	f _T	-	120	-	MHz
Input Capacitance (V _{EB} = 5.0 V, f = 1.0 MHz)	Cibo	-	360	-	pF
Output Capacitance (V _{CB} = 10 V, f = 1.0 MHz)	Cobo	-	30	-	pF

Product parametric performance is indicated in the Electrical Characteristics for the listed test conditions, unless otherwise noted. Product performance may not be indicated by the Electrical Characteristics if operated under different conditions. 2. Pulsed Condition: Pulse Width = 300 μ sec, Duty Cycle \leq 2%.

^{*}NSV Prefix for Automotive and Other Applications Requiring Unique Site and Control Change Requirements; AEC-Q101 Qualified and PPAP Capable

TYPICAL CHARACTERISTICS

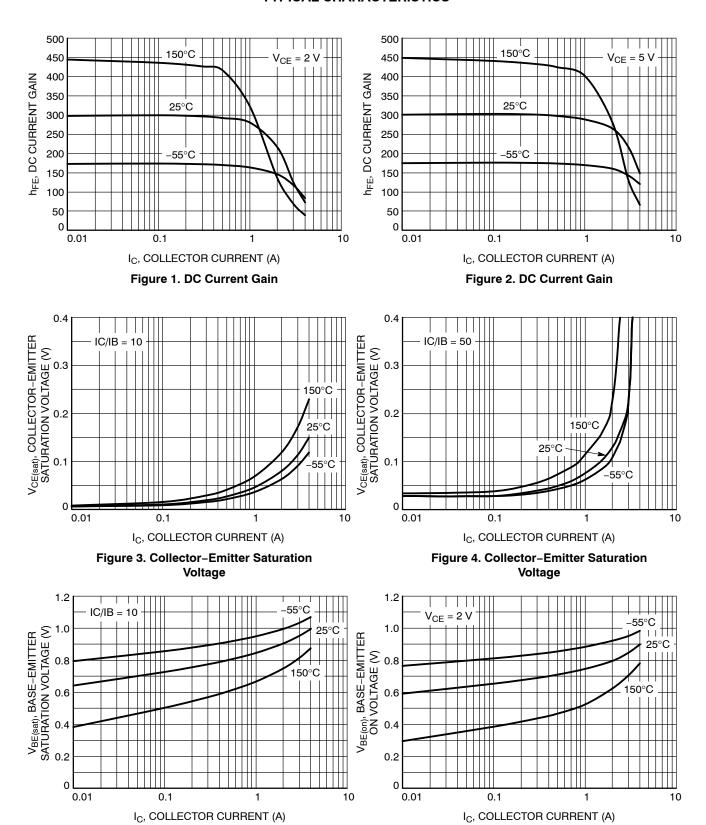


Figure 5. Base-Emitter Saturation Voltage

Figure 6. Base-Emitter "On" Voltage

TYPICAL CHARACTERISTICS

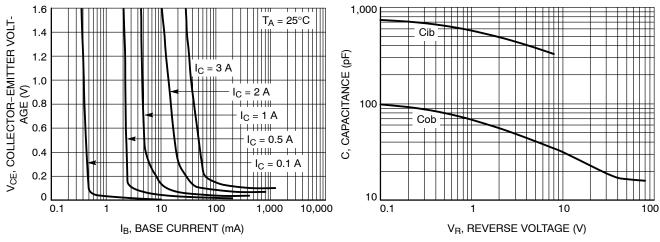


Figure 7. Collector Saturation Region

Figure 8. Capacitance

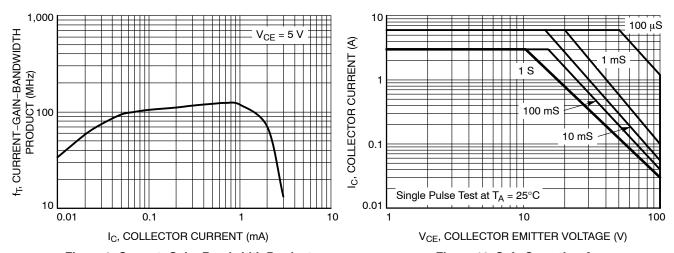


Figure 9. Current-Gain-Bandwidth Product

Figure 10. Safe Operating Area

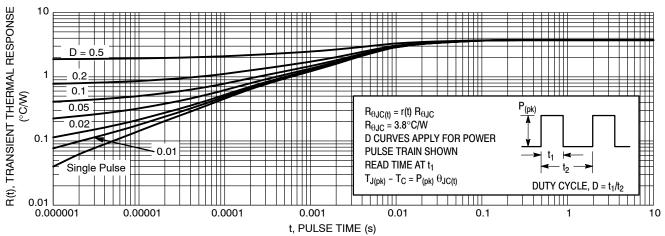
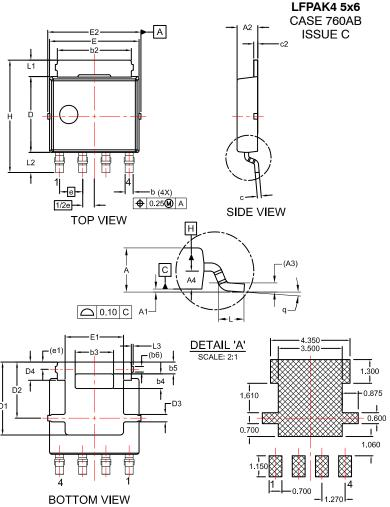


Figure 11. Typical Transient Thermal Response, Junction-to-Case

PACKAGE DIMENSIONS



RECOMMENDED LAND PATTERN

*FOR ADDITIONAL INFORMATION ON OUR PB-FREE STRATEGY AND SOLDERING DETAILS, PLEASE DOWNLOAD THE ON SEMICONDUCTOR SOLDERING AND MOUNTING TECHNIQUES REFERENCE MANUAL, SOLDERRM/D.

NOTES:

- DIMENSIONING AND TOLERANCING PER ASME Y14.5M, 1994.
- CONTROLLING DIMENSION: MILLIMETERS.
- DIMENSIONS D AND E DO NOT 3. INCLUDE MOLD FLASH, PROTRUSIONS, OR BURRS. MOLD FLASH PROTRUSIONS OR GATE BURRS SHALL NOT EXCEED 0.150mm PER SIDE.
- DIMENSIONS D AND E ARE DETERMINED AT THE OUTERMOST EXTREMES OF THE PLASTIC BODY.
- DATUMS A AND B ARE DETERMINED AT DATUM PLANE H.

DIM MIN NOM MAX A 1.10 1.20 1.30 A1 0.00 0.08 0.15 A2 1.10 1.15 1.20 A3 0.25 REF A4 0.45 0.50 0.55 b 0.40 0.45 0.50 b2 3.80 4.10 4.40 b3 2.00 2.10 2.20 b4 0.70 0.80 0.90 b5 0.55 0.65 0.75 b6 0.31 REF c 0.19 0.22 0.25 c2 0.19 0.22 0.25 D 4.05 4.15 4.25 D1 3.80 4.00 4.20 D2 3.00 3.10 3.20 D3 0.30 0.40 0.50 D4 0.90 1.00 1.10 E 4.80 4.90 5.00 E1	UNIT IN MILLIMETER					
A 1.10 1.20 1.30 A1 0.00 0.08 0.15 A2 1.10 1.15 1.20 A3 0.25 REF A4 0.45 0.50 0.55 b 0.40 0.45 0.50 b2 3.80 4.10 4.40 b3 2.00 2.10 2.20 b4 0.70 0.80 0.90 b5 0.55 0.65 0.75 b6 0.31 REF c 0.19 0.22 0.25 c2 0.19 0.22 0.25 0.20 0.20 0.20 0.20 0.20 0.20 0.20 0.20 0.20	ДΙΜ	NOM MIN MIN				
A2 1.10 1.15 1.20 A3 0.25 REF A4 0.45 0.50 0.55 b 0.40 0.45 0.50 b2 3.80 4.10 4.40 b3 2.00 2.10 2.20 b4 0.70 0.80 0.90 b5 0.55 0.65 0.75 b6 0.31 REF c 0.19 0.22 0.25 c2 0.19 0.22 0.25 D 4.05 4.15 4.25 D1 3.80 4.00 4.20 D2 3.00 3.10 3.20 D3 0.30 0.40 0.50 D4 0.90 1.00 1.10 E 4.80 4.90 5.00 E1 3.10 3.20 3.30 E2 5.00 5.15 5.30 e 1.27 BSC 1/2e 0.635 BSC	Α	1.10	1.20	1.30		
A2 1.10 1.15 1.20 A3 0.25 REF A4 0.45 0.50 0.55 b 0.40 0.45 0.50 b2 3.80 4.10 4.40 b3 2.00 2.10 2.20 b4 0.70 0.80 0.90 b5 0.55 0.65 0.75 b6 0.31 REF c 0.19 0.22 0.25 c2 0.19 0.22 0.25 D 4.05 4.15 4.25 D1 3.80 4.00 4.20 D2 3.00 3.10 3.20 D3 0.30 0.40 0.50 D4 0.90 1.00 1.10 E 4.80 4.90 5.00 E1 3.10 3.20 3.30 E2 5.00 5.15 5.30 e 1.27 BSC 1/2e 0.635 BSC	A1	0.00	0.08	0.15		
A4 0.45 0.50 0.55 b 0.40 0.45 0.50 b2 3.80 4.10 4.40 b3 2.00 2.10 2.20 b4 0.70 0.80 0.90 b5 0.55 0.65 0.75 b6 0.31 REF c 0.19 0.22 0.25 c2 0.19 0.22 0.25 D 4.05 4.15 4.25 D1 3.80 4.00 4.20 D2 3.00 3.10 3.20 D3 0.30 0.40 0.50 D4 0.90 1.00 1.10 E 4.80 4.90 5.00 E1 3.10 3.20 3.30 E2 5.00 5.15 5.30 e 1.27 BSC 1/2e 0.635 BSC e1 0.40 REF H 6.00 6.15 6.30	A2		1.15	1.20		
b 0.40 0.45 0.50 b2 3.80 4.10 4.40 b3 2.00 2.10 2.20 b4 0.70 0.80 0.90 b5 0.55 0.65 0.75 b6 0.31 REF c 0.19 0.22 0.25 c2 0.19 0.22 0.25 D 4.05 4.15 4.25 D1 3.80 4.00 4.20 D2 3.00 3.10 3.20 D3 0.30 0.40 0.50 D4 0.90 1.00 1.10 E 4.80 4.90 5.00 E1 3.10 3.20 3.30 E2 5.00 5.15 5.30 e 1.27 BSC 1/2e 0.635 BSC e1 0.40 REF H 6.00 6.15 6.30 L 0.40 0.65 0.85	А3	(.25 REF	-		
b2 3.80 4.10 4.40 b3 2.00 2.10 2.20 b4 0.70 0.80 0.90 b5 0.55 0.65 0.75 b6 0.31 REF c 0.19 0.22 0.25 c2 0.19 0.22 0.25 D 4.05 4.15 4.25 D1 3.80 4.00 4.20 D2 3.00 3.10 3.20 D3 0.30 0.40 0.50 D4 0.90 1.00 1.10 E 4.80 4.90 5.00 E1 3.10 3.20 3.30 E2 5.00 5.15 5.30 e 1.27 BSC 1/2e 0.635 BSC e1 0.40 REF H 6.00 6.15 6.30 L 0.40 0.65 0.85 L1 0.80 0.90 1.00	A4	0.45	0.50	0.55		
b3 2.00 2.10 2.20 b4 0.70 0.80 0.90 b5 0.55 0.65 0.75 b6 0.31 REF 0.22 0.25 c2 0.19 0.22 0.25 c2 0.19 0.22 0.25 D 4.05 4.15 4.25 D1 3.80 4.00 4.20 D2 3.00 3.10 3.20 D3 0.30 0.40 0.50 D4 0.90 1.00 1.10 E 4.80 4.90 5.00 E1 3.10 3.20 3.30 E2 5.00 5.15 5.30 e 1.27 BSC 1/2e 0.635 BSC e1 0.40 REF H 6.00 6.15 6.30 L 0.40 0.65 0.85 L1 0.80 0.90 1.00 L2 0.90 <td< td=""><td>b</td><td>0.40</td><td>0.45</td><td>0.50</td></td<>	b	0.40	0.45	0.50		
b4 0.70 0.80 0.90 b5 0.55 0.65 0.75 b6 0.31 REF c 0.19 0.22 0.25 c2 0.19 0.22 0.25 0.25 D 4.05 4.15 4.25 D1 3.80 4.00 4.20 D2 3.00 3.10 3.20 D3 0.30 0.40 0.50 D4 0.90 1.00 1.10 E 4.80 4.90 5.00 E1 3.10 3.20 3.30 E2 5.00 5.15 5.30 e 1.27 BSC 1/2e 0.635 BSC e1 0.40 REF H 6.00 6.15 6.30 L 0.40 0.65 0.85 L1 0.80 0.90 1.00 L2 0.90 1.10 1.30 L3 0.00 0.10 0.20	b2	3.80	4.10	4.40		
b4 0.70 0.80 0.90 b5 0.55 0.65 0.75 b6 0.31 REF c 0.19 0.22 0.25 c2 0.19 0.22 0.25 D 4.05 4.15 4.25 D1 3.80 4.00 4.20 D2 3.00 3.10 3.20 D3 0.30 0.40 0.50 D4 0.90 1.00 1.10 E 4.80 4.90 5.00 E1 3.10 3.20 3.30 E2 5.00 5.15 5.30 e 1.27 BSC 1/2e 0.635 BSC e1 0.40 REF H 6.00 6.15 6.30 L 0.40 0.65 0.85 L1 0.80 0.90 1.00 L2 0.90 1.10 1.30 L3 0.00 0.10 0.20 </td <td>b3</td> <td>2.00</td> <td>2.10</td> <td>2.20</td>	b3	2.00	2.10	2.20		
b6 0.31 REF c 0.19 0.22 0.25 c2 0.19 0.22 0.25 D 4.05 4.15 4.25 D1 3.80 4.00 4.20 D2 3.00 3.10 3.20 D3 0.30 0.40 0.50 D4 0.90 1.00 1.10 E 4.80 4.90 5.00 E1 3.10 3.20 3.30 E2 5.00 5.15 5.30 e 1.27 BSC 1/2e 0.635 BSC e1 0.40 REF H 6.00 6.15 6.30 L 0.40 0.65 0.85 L1 0.80 0.90 1.00 L2 0.90 1.10 1.30 L3 0.00 0.10 0.20	b4	0.70	0.80			
C 0.19 0.22 0.25 c2 0.19 0.22 0.25 D 4.05 4.15 4.25 D1 3.80 4.00 4.20 D2 3.00 3.10 3.20 D3 0.30 0.40 0.50 D4 0.90 1.00 1.10 E 4.80 4.90 5.00 E1 3.10 3.20 3.30 E2 5.00 5.15 5.30 e 1.27 BSC 1/2e 0.635 BSC e1 0.40 REF H 6.00 6.15 6.30 L 0.40 0.65 0.85 L1 0.80 0.90 1.00 L2 0.90 1.10 1.30 L3 0.00 0.10 0.20		0.55	0.65	0.75		
C2 0.19 0.22 0.25 D 4.05 4.15 4.25 D1 3.80 4.00 4.20 D2 3.00 3.10 3.20 D3 0.30 0.40 0.50 D4 0.90 1.00 1.10 E 4.80 4.90 5.00 E1 3.10 3.20 3.30 E2 5.00 5.15 5.30 e 1.27 BSC 1/2e 0.635 BSC e1 0.40 REF H 6.00 6.15 6.30 L 0.40 0.65 0.85 L1 0.80 0.90 1.00 L2 0.90 1.10 1.30 L3 0.00 0.10 0.20	b6					
D 4.05 4.15 4.25 D1 3.80 4.00 4.20 D2 3.00 3.10 3.20 D3 0.30 0.40 0.50 D4 0.90 1.00 1.10 E 4.80 4.90 5.00 E1 3.10 3.20 3.30 E2 5.00 5.15 5.30 e 1.27 BSC 1/2e 0.635 BSC e1 0.40 REF H 6.00 6.15 6.30 L 0.40 0.65 0.85 L1 0.80 0.90 1.00 L2 0.90 1.10 1.30 L3 0.00 0.10 0.20						
D1 3.80 4.00 4.20 D2 3.00 3.10 3.20 D3 0.30 0.40 0.50 D4 0.90 1.00 1.10 E 4.80 4.90 5.00 E1 3.10 3.20 3.30 E2 5.00 5.15 5.30 e 1.27 BSC 1/2e 0.635 BSC e1 0.40 REF H 6.00 6.15 6.30 L 0.40 0.65 0.85 L1 0.80 0.90 1.00 L2 0.90 1.10 1.30 L3 0.00 0.10 0.20						
D2 3.00 3.10 3.20 D3 0.30 0.40 0.50 D4 0.90 1.00 1.10 E 4.80 4.90 5.00 E1 3.10 3.20 3.30 E2 5.00 5.15 5.30 e 1.27 BSC 1/2e 0.635 BSC e1 0.40 REF H 6.00 6.15 6.30 L 0.40 0.65 0.85 L1 0.80 0.90 1.00 L2 0.90 1.10 1.30 L3 0.00 0.10 0.20	D	4.05	4.15	4.25		
D3 0.30 0.40 0.50 D4 0.90 1.00 1.10 E 4.80 4.90 5.00 E1 3.10 3.20 3.30 E2 5.00 5.15 5.30 e 1.27 BSC 1/2e 0.635 BSC e1 0.40 REF H 6.00 6.15 6.30 L 0.40 0.65 0.85 L1 0.80 0.90 1.00 L2 0.90 1.10 1.30 L3 0.00 0.10 0.20		3.80	4.00	4.20		
D4 0.90 1.00 1.10 E 4.80 4.90 5.00 E1 3.10 3.20 3.30 E2 5.00 5.15 5.30 e 1.27 BSC 1/2e 0.635 BSC e1 0.40 REF H 6.00 6.15 6.30 L 0.40 0.65 0.85 L1 0.80 0.90 1.00 L2 0.90 1.10 1.30 L3 0.00 0.10 0.20			3.10	3.20		
E 4.80 4.90 5.00 E1 3.10 3.20 3.30 E2 5.00 5.15 5.30 e 1.27 BSC 1/2e 0.635 BSC e1 0.40 REF H 6.00 6.15 6.30 L 0.40 0.65 0.85 L1 0.80 0.90 1.00 L2 0.90 1.10 1.30 L3 0.00 0.10 0.20		0.30	0.40	0.50		
E1 3.10 3.20 3.30 E2 5.00 5.15 5.30 e 1.27 BSC 1/2e 0.635 BSC e1 0.40 REF H 6.00 6.15 6.30 L 0.40 0.65 0.85 L1 0.80 0.90 1.00 L2 0.90 1.10 1.30 L3 0.00 0.10 0.20	D4	0.90	1.00	1.10		
E2 5.00 5.15 5.30 e 1.27 BSC 1/2e 0.635 BSC e1 0.40 REF H 6.00 6.15 6.30 L 0.40 0.65 0.85 L1 0.80 0.90 1.00 L2 0.90 1.10 1.30 L3 0.00 0.10 0.20	. – .	4.80	4.90	5.00		
e 1.27 BSC 1/2e 0.635 BSC e1 0.40 REF H 6.00 6.15 6.30 L 0.40 0.65 0.85 L1 0.80 0.90 1.00 L2 0.90 1.10 1.30 L3 0.00 0.10 0.20		3.10	3.20	3.30		
1/2e 0.635 BSC e1 0.40 REF H 6.00 6.15 6.30 L 0.40 0.65 0.85 L1 0.80 0.90 1.00 L2 0.90 1.10 1.30 L3 0.00 0.10 0.20	E2					
e1 0.40 REF H 6.00 6.15 6.30 L 0.40 0.65 0.85 L1 0.80 0.90 1.00 L2 0.90 1.10 1.30 L3 0.00 0.10 0.20						
H 6.00 6.15 6.30 L 0.40 0.65 0.85 L1 0.80 0.90 1.00 L2 0.90 1.10 1.30 L3 0.00 0.10 0.20						
L 0.40 0.65 0.85 L1 0.80 0.90 1.00 L2 0.90 1.10 1.30 L3 0.00 0.10 0.20						
L1 0.80 0.90 1.00 L2 0.90 1.10 1.30 L3 0.00 0.10 0.20						
L2 0.90 1.10 1.30 L3 0.00 0.10 0.20						
L3 0.00 0.10 0.20						
q 0° 4° 8°		0.00		0.20		
	q	0°	4°	8°		

ON Semiconductor and IN are trademarks of Semiconductor Components Industries, LLC dba ON Semiconductor or its subsidiaries in the United States and/or other countries. ON Semiconductor owns the rights to a number of patents, trademarks, copyrights, trade secrets, and other intellectual property. A listing of ON Semiconductor's product/patent coverage may be accessed at www.onsemi.com/site/pdf/Patent-Marking.pdf. ON Semiconductor reserves the right to make changes without further notice to any products herein. ON Semiconductor makes no warranty, representation or guarantee regarding the suitability of its products for any particular purpose, nor does ON Semiconductor assume any liability. arising out of the application or use of any product or circuit, and specifically disclaims any and all liability, including without limitation special, consequential or incidental damages. Buyer is responsible for its products and applications using ON Semiconductor products, including compliance with all laws, regulations and safety requirements or standards, regardless of any support or applications information provided by ON Semiconductor. "Typical" parameters which may be provided in ON Semiconductor data sheets and/or specifications can and do vary in different applications and actual performance may vary over time. All operating parameters, including "Typicals" must be validated for each customer application by customer's technical experts. ON Semiconductor does not convey any license under its patent rights nor the rights of others. ON Semiconductor products are not designed, intended, or authorized for use as a critical component in life support systems or any FDA Class 3 medical devices or medical devices with a same or similar classification in a foreign jurisdiction or any devices intended for implantation in the human body. Should Buyer purchase or use ON Semiconductor products for any such unintended or unauthorized application, Buyer shall indemnify and hold ON Semiconductor and its officers, employees, subsidiaries, affiliates, and distributors harmless against all claims, costs, damages, and expenses, and reasonable attorney fees arising out of, directly or indirectly, any claim of personal injury or death associated with such unintended or unauthorized use, even if such claim alleges that ON Semiconductor was negligent regarding the design or manufacture of the part. ON Semiconductor is an Equal Opportunity/Affirmative Action Employer. This literature is subject to all applicable copyright laws and is not for resale in any manner.

PUBLICATION ORDERING INFORMATION

LITERATURE FULFILLMENT: Email Requests to: orderlit@onsemi.com

TECHNICAL SUPPORT North American Technical Support: Voice Mail: 1 800-282-9855 Toll Free USA/Canada

Europe, Middle East and Africa Technical Support: Phone: 00421 33 790 2910 For additional information, please contact your local Sales Representative

ON Semiconductor Website: www.onsemi.com

Phone: 011 421 33 790 2910