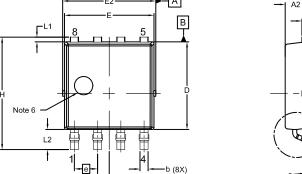


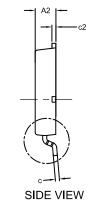


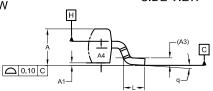
LFPAK8 5.15x6.15 CASE 760AF ISSUE O

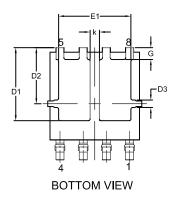
DATE 30 OCT 2019



♦ 0.25**№** C A B

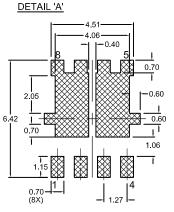






e/2

TOP VIEW



RECOMMENDED LAND PAD

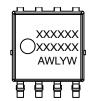
*FOR ADDITIONAL INFORMATION ON OUR PB-FREE STRATEGY AND SOLDERING DETAILS, PLEASE DOWNLOAD THE ON SEMICONDUCTOR SOLDERING AND MOUNTING TECHNIQUES REFERENCE MANUAL, SOLDERRM/D.

NOTES:

- DIMENSIONING AND TOLERANCING PER ASME Y14,5M, 1994.
- 2. CONTROLLING DIMENSION: MILLIMETERS.
- 3. DIMENSIONS D AND E DO NOT INCLUDE MOLD FLASH, PROTRUSIONS, OR BURRS. MOLD FLASH PROTRUSIONS OR GATE BURRS SHALL NOT EXCEED 0.150mm PER SIDE.
- 4. DIMENSIONS D AND E ARE DETERMINED AT THE OUTERMOST EXTREMES OF THE PLASTIC BODY.
- DATUMS A AND B ARE DETERMINED AT DATUM PLANE H.
- 6. OPTIONAL MOLD FEATURE.

MILLIMETERS				
DIM	MIN	NOM	MAX	
Α	1.10	1.20	1.30	
A1	0.00	0.08	0.15	
A2	1.10	1.15	1.20	
A3	0.25 REF			
A4	0.45	0.50	0.55	
b	0.40	0.45	0.50	
С	0.19	0.22	0.25	
c2	0.19	0.22	0.25	
D	4.70	4.80	4.90	
D1	3.80	4.00	4.20	
D2	3.00	3.10	3.20	
D3	0.30	0.40	0.50	
Е	4.80	4.90	5.00	
E1	3.90	4.00	4.10	
E2	5.00	5.15	5.30	
е	1.270 BSC			
e/2	0.635 BSC			
G	0.55	0.65	0.75	
Η	6.00	6.15	6.30	
k	0.40	0.50	0.60	
L	0.45	0.65	0.85	
L1	0.15	0.25	0.35	
L2	0.90	1.10	1.30	
q	0°	4°	8°	

GENERIC MARKING DIAGRAM*



XXXXXX = Specific Device Code

A = Assembly Location
WL = Wafer Lot

Y = Year W = Work Week

*This information is generic. Please refer to device data sheet for actual part marking. Some products may not follow the Generic Marking.

DOCUMENT NUMBER:	98AON13533H	Electronic versions are uncontrolled except when accessed directly from the Document Repository. Printed versions are uncontrolled except when stamped "CONTROLLED COPY" in red.	
DESCRIPTION:	LFPAK8 5.15x6.15		PAGE 1 OF 1

onsemi and ONSEMI are trademarks of Semiconductor Components Industries, LLC dba onsemi or its subsidiaries in the United States and/or other countries. onsemi reserves the right to make changes without further notice to any products herein. onsemi makes no warranty, representation or guarantee regarding the suitability of its products for any particular purpose, nor does onsemi assume any liability arising out of the application or use of any product or circuit, and specifically disclaims any and all liability, including without limitation special, consequential or incidental damages. onsemi does not convey any license under its patent rights nor the rights of others.