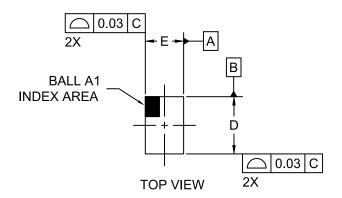


## WLCSP6 1.3x0.9x0.574

CASE 567UV ISSUE O

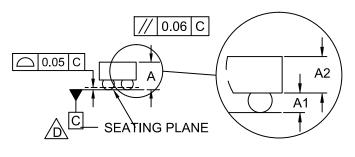
**DATE 05 JUL 2017** 



## NOTES:

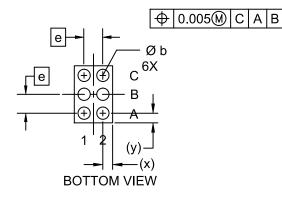
- 1. DIMENSIONING AND TOLERANCING PER ASME Y14.5M, 2009.
- 2. CONTROLLING DIMENSION: MILLIMETERS
- 3. DATUM C APPLIES TO THE SPHERICAL CROWN OF THE SOLDER BALLS

	MILLIMETERS			
DIM	MIN.	NOM.	MAX.	
Α	0.536	0.574	0.612	
A1	0.176	0.196	0.216	
A2	0.360	0.378	0.396	
b	0.240	0.260	0.280	
D	1.270	1.300	1.330	
Е	0.870	0.900	0.930	
е	0.40 BSC			
Х	0.235	0.250	0.265	
у	0.235	0.250	0.265	



SIDE VIEW

**DETAIL A** 



e A1	_ (Ø0.215)Bottom of Cu Pad
⊢e O ⊕	
$\oplus$	
$+$ $\oplus$ $\circ$	

RECOMMENDED MOUNTING FOOTPRINT (NSMD PAD TYPE)

DOCUMENT NUMBER:	98AON66547G	Electronic versions are uncontrolled except when accessed directly from the Document Repository. Printed versions are uncontrolled except when stamped "CONTROLLED COPY" in red.	
DESCRIPTION:	WLCSP6 1.3x0.9x0.574		PAGE 1 OF 1

onsemi and ONSEMI are trademarks of Semiconductor Components Industries, LLC dba onsemi or its subsidiaries in the United States and/or other countries. onsemi reserves the right to make changes without further notice to any products herein. onsemi makes no warranty, representation or guarantee regarding the suitability of its products for any particular purpose, nor does onsemi assume any liability arising out of the application or use of any product or circuit, and specifically disclaims any and all liability, including without limitation special, consequential or incidental damages. onsemi does not convey any license under its patent rights nor the rights of others.