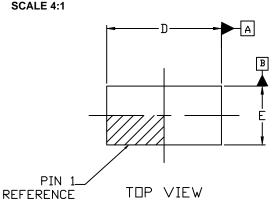


UDFN8, 1.95x1.0, 0.5P CASE 517CA **ISSUE A**

SEATING

DATE 22 SEP 2020



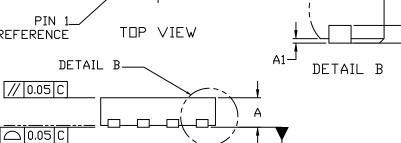
NOTES:

DIMENSIONING AND TOLERANCING PER ASME Y14.5M, 2009.

LA3

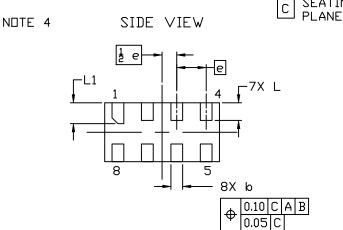
DIMENSIONING AND TOLERANCING PER ASME Y14.5M, 200 CONTROLLING DIMENSION: MILLIMETERS DIMENSION & APPLIES TO PLATED TERMINAL AND IS MEASURED BETWEEN 0.15 AND 0.20 MM FROM THE TERMINAL TIP.
COPLANARITY APPLIES TO TO ALL THE TERMINALS. PACKAGE DIMENSIONS EXCLUSIVE OF BURRS AND MOLD

FLASH.

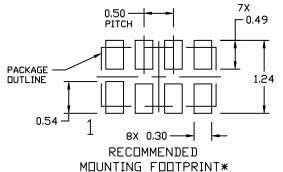


	MILLEINETERS			
DIM	MIN.	N□M.	MAX.	
Α	0.45	0.50	0.55	
A1	0.00		0.05	
A3	0.13 REF			
b	0.15	0.20	0.25	
D	1.85	1.95	2.05	
Ε	0.90	1.00	1.10	
e	0.50 BSC			
L	0.25	0.30	0.35	
L1	0.30	0.35	0.40	

MILL IMETERS



BOTTOM VIEW NOTE 3



For additional information on our Pb-Free strategy and soldering details, please download the DN Semiconductor Soldering and Mounting Techniques Reference Manual, SDLDERRM/D.

GENERIC MARKING DIAGRAM*



X = Specific Device Code

M = Date Code

*This information is generic. Please refer to device data sheet for actual part marking. Pb-Free indicator, "G" or microdot "■", may or may not be present. Some products may not follow the Generic Marking.

DOCUMENT NUMBER:	98AON56797E	Electronic versions are uncontrolled except when accessed directly from the Document Repository. Printed versions are uncontrolled except when stamped "CONTROLLED COPY" in red.		
DESCRIPTION:	UDFN8, 1.95x1.0, 0.5P		PAGE 1 OF 1	

onsemi and ONSEMI are trademarks of Semiconductor Components Industries, LLC dba onsemi or its subsidiaries in the United States and/or other countries. onsemi reserves brisefin and of 160 m are trademarks of defined values of services and of the confined values and of the values of the confined values and of the values of the confined values and of the values of the v special, consequential or incidental damages. onsemi does not convey any license under its patent rights nor the rights of others.