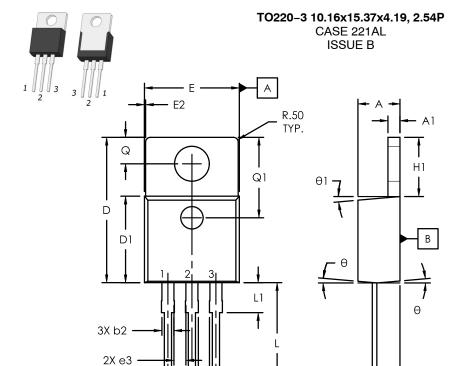
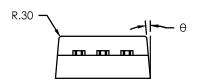
DATE 22 APR 2025







NOTES:

2X e2 ·

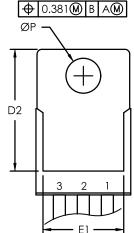
2x e

1. Dimensioning and Tolerancing as per ASME Y14.5M - 2018.

3X b

⊕ 0.381(M) B A(M)

- Controlling Dimension: Millimeters
- Dimensions D and E does not include Mold Flash. These dimensions are measure at the outermost extreme of the
- Through hole diameter value = End Hole Diameter
- 5. PCB through hole pattern as per IPC-2222



4472	millimeters					
SYM	MIN	NOM	MAX			
Α	3.56	4.19	4.83			
A1	0.51	0.95	1.40			
A2	2.03	2.48	2.92			
b	0.38	0.70	1.02			
b2	1.02	1.40	1.78			
С	0.36	0.56	0.76			
D	14.22	15.37	16.51			
D1	8.38	8.89	9.40			
D2	12.19	12.66	13.13			
Е	9.65	10.16	10.67			
е	2.54 BSC					
e1	5.08 BSC					
e2	1.03	1.13	1.23			
e3	1.17	1.27	1.37			
E1	6.86	7.87	8.89			
E2	_	-	0.76			
L	12.57	13.65	14.73			
L1	_	1	6.35			
ØP	3.53	3.81	4.09			
H1	5.84	6.35	6.86			
Q	2.54	2.98	3.43			
Q1	8.38	8.51	8.64			
θ	5°					
θ1	5°					

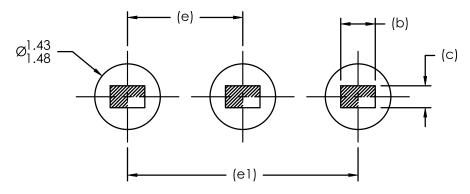
DOCUMENT NUMBER:	98AON66225E	Electronic versions are uncontrolled except when accessed directly from the Document Repository. Printed versions are uncontrolled except when stamped "CONTROLLED COPY" in red.		
DESCRIPTION:	TO220-3 10.16x15.37x4.19, 2.54P		PAGE 1 OF 2	

onsemi and ONSEMI are trademarks of Semiconductor Components Industries, LLC dba onsemi or its subsidiaries in the United States and/or other countries. onsemi reserves brisefin and of 160 m are trademarked so defined values of services and of the confined values and of the values of the confined values and of the values of the confined values and of the values of the v special, consequential or incidental damages. onsemi does not convey any license under its patent rights nor the rights of others.

TO220-3 10.16x15.37x4.19, 2.54P CASE 221AL ISSUE B

DATE 22 APR 2025

RECOMMENDED PCB PATTERN



NOTE: LAND PATTERN AND THROUGH HOLE DIMENSIONS SERVE ONLY AS AN INITIAL GUIDE. END-USER PCB DESIGN RULES AND TOLERANCES SHOULD ALWAYS PREVAIL.

DOCUMENT NUMBER:	98AON66225E	Electronic versions are uncontrolled except when accessed directly from the Document Repository. Printed versions are uncontrolled except when stamped "CONTROLLED COPY" in red.	
DESCRIPTION:	TO220-3 10.16x15.37x4.19, 2.54P		PAGE 2 OF 2

onsemi and ONSEMI are trademarks of Semiconductor Components Industries, LLC dba onsemi or its subsidiaries in the United States and/or other countries. onsemi reserves the right to make changes without further notice to any products herein. onsemi makes no warranty, representation or guarantee regarding the suitability of its products for any particular purpose, nor does onsemi assume any liability arising out of the application or use of any product or circuit, and specifically disclaims any and all liability, including without limitation special, consequential or incidental damages. onsemi does not convey any license under its patent rights nor the rights of others.