CPH6020

ON Semiconductor®

http://onsemi.com

RF Transistor 8V, 150mA, fT=16GHz, NPN Single CPH6

Features

Low-noise use : NF=1.2dB typ (f=1GHz)
High cut-off frequency : f_T=16GHz typ (V_{CE}=5V)
High gain : |S21e|²=13.5dB typ (f=1GHz)

Specifications

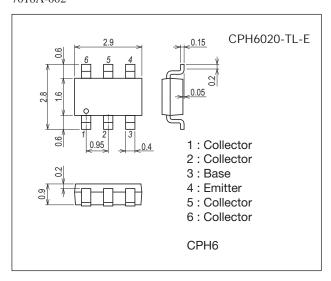
Absolute Maximum Ratings at Ta=25°C

Parameter	Symbol	Conditions	Ratings	Unit
Collector-to- Base Voltage	VCBO		15	V
Collector-to-Emitter Voltage	VCEO		8	V
Emitter-to-Base Voltage	VEBO		2	V
Collector Current	IC		150	mA
Collector Dissipation	PC	When mounted on ceramic substrate (250mm ² ×0.8mm)	700	mW
Junction Temperature	Tj		150	°C
Storage Temperature	Tstg		-55 to +150	°C

Stresses exceeding Maximum Ratings may damage the device. Maximum Ratings are stress ratings only. Functional operation above the Recommended Operating Conditions is not implied. Extended exposure to stresses above the Recommended Operating Conditions may affect device reliability.

Package Dimensions

unit : mm (typ) 7018A-002



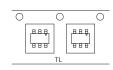
Product & Package Information

• Package : CPH6

• JEITA, JEDEC : SC-74, SOT-26, SOT-457

• Minimum Packing Quantity : 3,000 pcs./reel

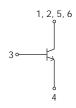
Packing Type: TL



Marking



Electrical Connection



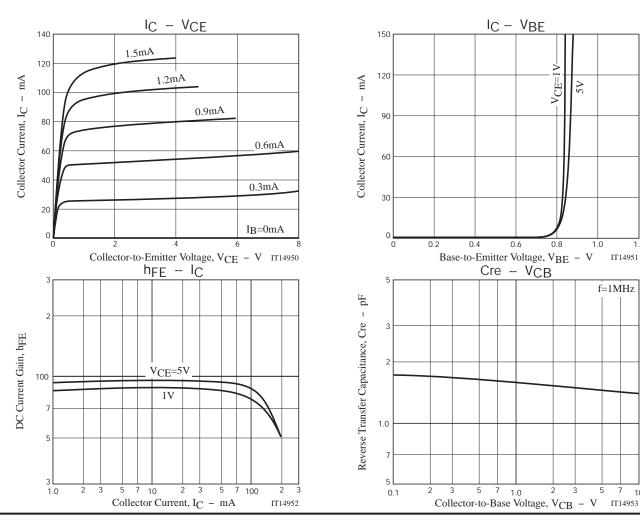
Electrical Characteristics at Ta=25°C

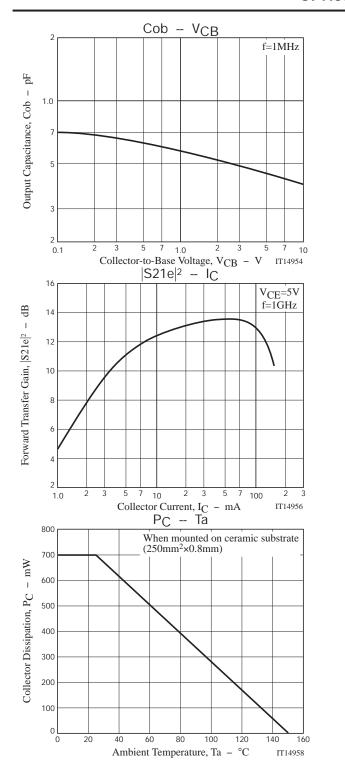
Parameter	Symbol	Conditions	Ratings			Unit
		Conditions	min	typ	max	Offic
Collector Cutoff Current	ICBO	V _{CB} =5V, I _E =0A			1.0	μΑ
Emitter Cutoff Current	IEBO	V _{EB} =1V, I _C =0A			1.0	μΑ
DC Current Gain	hFE	V _{CE} =5V, I _C =50mA	60		150	
Gain-Bandwidth Product	fT	V _{CE} =5V, I _C =50mA	13	16		GHz
Forward Transfer Gain	S21e ²	VCE=5V, IC=50mA, f=1GHz	10	13.5		dB
Noise Figure	NF	V _{CE} =1V, I _C =10mA, f=1GHz		1.2	1.8	dB

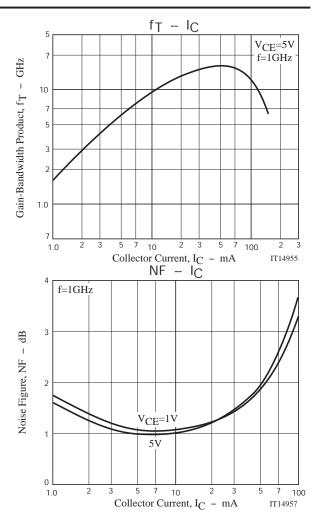
Notre) Pay attention to handling since it is liable to be affected by static electricity due to the high-frequency process adopted.

Ordering Information

Device	Package	Shipping	memo	
CPH6020-TL-E	CPH6	3,000pcs./reel	Pb Free	





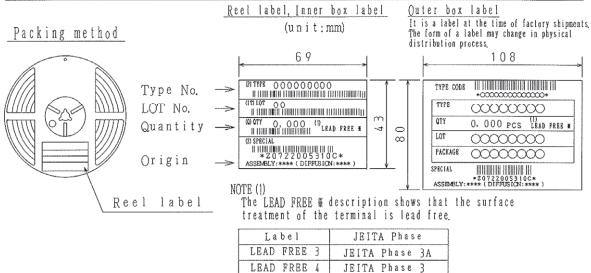


Embossed Taping Specification

CPH6020-TL-E

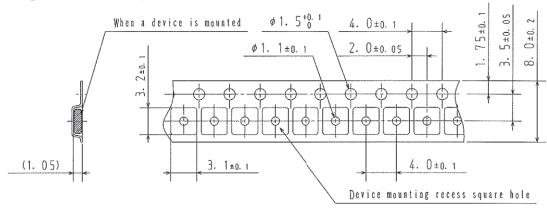
1. Packing Format

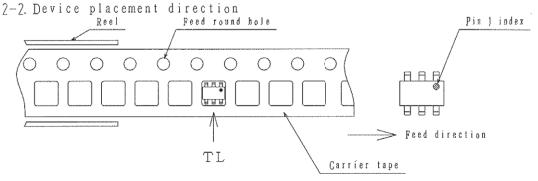
Package Name	Carrier Tape	Maximum Number of devices contained (pcs)				
	Туре	Reel	Inner box	Outer box	Inner BOX (C-1)	Outer BOX (A-7)
CPH6	СРН6	3, 000	15, 000	90,000	5 reels contained	6 inner boxes contained
					1	Dimensions:mm (external)
					183×72×185	440×195×210



2. Taping configuration

2-1. Carrier tape size (unit:mm)





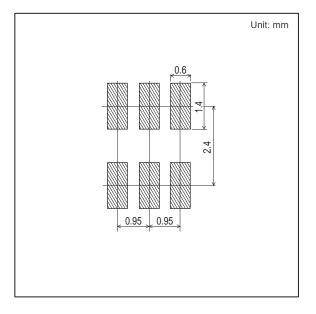
Those with pin 1 index on the feed hole side TL

Outline Drawing

CPH6020-TL-E

Mass (g) Unit 0.015 *For reference mm 0. 15^{+0. 1}_{-0. 05} 2. 9±0. 1 0.6±0.1 A 0. 2±0.1 [*1][*1] 0. 05±0.05 2. 8±0. 15 . 6±0. 1 [*1] - \$ 0.95 0. 4±0. 1 M A PIN#1 0.05 \$ *1:Lot indication

Land Pattern Example



ON Semiconductor and the ON logo are registered trademarks of Semiconductor Components Industries, LLC (SCILLC). SCILLC owns the rights to a number of patents, trademarks, copyrights, trade secrets, and other intellectual property. A listing of SCILLC's product/patent coverage may be accessed at www.onsemi.com/site/pdf/Patent-Marking.pdf. SCILLC reserves the right to make changes without further notice to any products herein. SCILLC makes no warranty, representation or guarantee regarding the suitability of its products for any particular purpose, nor does SCILLC assume any liability arising out of the application or use of any product or circuit, and specifically disclaims any and all liability, including without limitation special, consequential or incidental damages. "Typical" parameters which may be provided in SCILLC data sheets and/or specifications can and do vary in different applications and actual performance may vary over time. All operating parameters, including "Typicals" must be validated for each customer application by customer's technical experts. SCILLC does not convey any license under its patent rights nor the rights of others. SCILLC products are not designed, intended, or authorized for use as components in systems intended for surgical implant into the body, or other applications intended to support or sustain life, or for any other application in which the failure of the SCILLC product could create a situation where personal injury or death may occur. Should Buyer purchase or use SCILLC products for any such unintended or unauthorized application, Buyer shall indemnify and hold SCILLC and its officers, employees, subsidiaries, affiliates, and distributors harmless against all claims, costs, damages, and expenses, and reasonable attorney fees arising out of, directly or indirectly, any claim of personal injury or death associated with such unintended or unauthorized use, even if such claim alleges that SCILLC was negligent regarding the design or manufacture of the part. SCILLC is an Equa