

Is Now Part of



ON Semiconductor®

To learn more about ON Semiconductor, please visit our website at <u>www.onsemi.com</u>

Please note: As part of the Fairchild Semiconductor integration, some of the Fairchild orderable part numbers will need to change in order to meet ON Semiconductor's system requirements. Since the ON Semiconductor product management systems do not have the ability to manage part nomenclature that utilizes an underscore (_), the underscore (_) in the Fairchild part numbers will be changed to a dash (-). This document may contain device numbers with an underscore (_). Please check the ON Semiconductor website to verify the updated device numbers. The most current and up-to-date ordering information can be found at www.onsemi.com. Please email any questions regarding the system integration to Fairchild_questions@onsemi.com.

ON Semiconductor and the ON Semiconductor logo are trademarks of Semiconductor Components Industries, LLC dba ON Semiconductor or its subsidiaries in the United States and/or other countries. ON Semiconductor owns the rights to a number of patents, trademarks, copyrights, trade secrets, and other intellectual property. A listing of ON Semiconductor's product/patent coverage may be accessed at www.onsemi.com/site/pdf/Patent-Marking.pdf. ON Semiconductor reserves the right to make changes without further notice to any products herein. ON Semiconductor makes no warranty, representation or guarantee regarding the suitability of its products for any particular purpose, nor does ON Semiconductor assume any liability arising out of the application or use of any product or circuit, and specifically disclaims any and all liability, including without limitation special, consequential or incidental damages. Buyer is responsible for its products and applications using ON Semiconductor data sheets and/or specifications can and do vary in different applications and actual performance may vary over time. All operating parameters, including "Typicals" must be validated for each customer application by customer's technical experts. ON Semiconductor does not convey any license under its patent rights of others. ON Semiconductor products are not designed, intended, or authorized for use as a critical component in life support systems or any FDA Class 3 medical devices or medical devices with a same or similar classification in a foreign jurisdiction or unavteries, and distributors harmless against all claims, costs, damages, and expenses, and reasonable attorney fees arising out or i, directly or indirectly, any claim of personal injury or death associated with such unintended or unauthorized use, even if such claim alleges that ON Semiconductor was negligent regarding the design or manufacture of the part. ON Semiconductor and is officers, employees, uniotificated use, even if such claim any manner.



November 2013


FQPF16N25C N-Channel QFET[®] MOSFET 250 V, 15.6 A, 270 mΩ

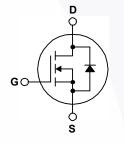
Features

- + 15.6 A, 250 V, $R_{DS(on)}$ = 270 m Ω (Max) @ V_{GS} = 10 V, I_{D} = 7.8 A
- Low Gate Charge (Typ. 41 nC)
- Low Crss (Typ. 68 pF)
- 100% Avalanche Tested

Description

This N-Channel enhancement mode power MOSFET is produced using Fairchild Semiconductor's proprietary planar stripe and DMOS technology. This advanced MOSFET technology has been especially tailored to reduce on-state resistance, and to provide superior switching performance and high avalanche energy strength. These devices are suitable for switched mode power supplies, active power factor correction (PFC), and electronic lamp ballasts.





MOSFET Maximum Ratings T_C = 25°C unless otherwise noted.

Symbol		Parameter		FQPF16N25C	Unit
V _{DSS}	Drain to Source Voltage			250	V
ID	Drain Current	- Continuous (T _C = 25 ^o C)		15.6 *	A
	Drain Current	- Continuous (T _C = 100 ^o C)		9.8 *	A
ОМ	Drain Current	- Pulsed (Note 1)		62.4 *	A
V _{GSS}	Gate to Source Voltage			± 30	V
E _{AS}	Single Pulsed Avalanche Energy		Note 2)	410	mJ
AR	Avalanche Current		Note 1)	15.6	A
AR	Repetitive Avalanche Energy		Note 1)	13.9	mJ
dv/dt	Peak Diode Recovery dv/dt (Note 3)		Note 3)	5.5	V/ns
P _D	Davida Dia dia atian	$(T_{\rm C} = 25^{\rm o}{\rm C})$		43	W
	Power Dissipation	- Derate Above 25°C		0.34	W/°C
Γ _J , T _{STG}	Operating and Storage Temperature Range			-55 to +150	°C
ΓL	Maximum Lead Temperature for Soldering, 1/8" from Case for 5 Seconds			300	°C

*Drain current limited by maximum junction temperature

Thermal Characteristics

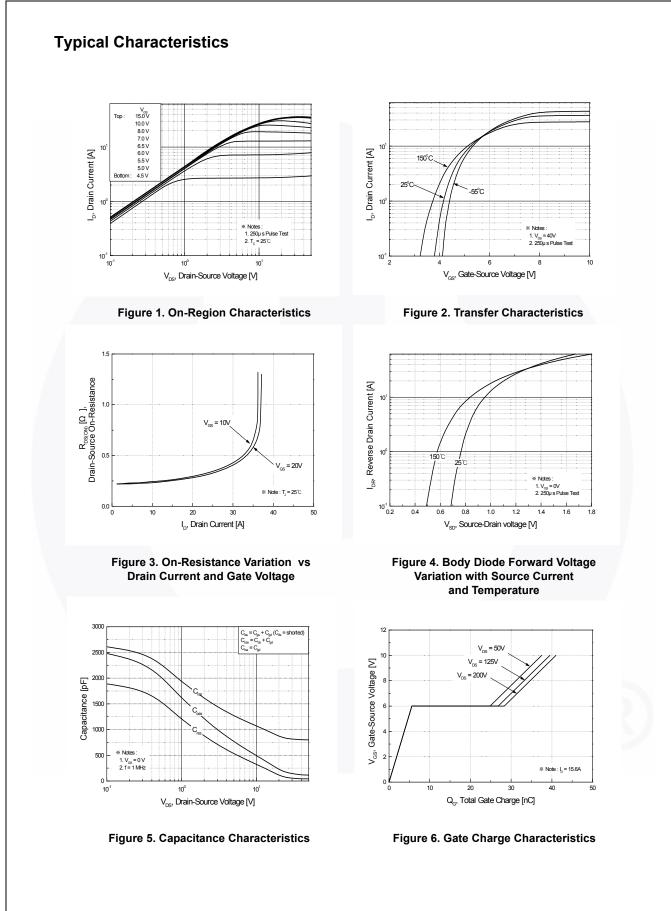
Symbol	Parameter	FQPF16N25C	Unit
$R_{ extsf{ heta}JC}$	Thermal Resistance, Junction to Case, Max	2.89	°C/W
$R_{ extsf{ heta}JA}$	Thermal Resistance, Junction to Ambient, Max	62.5	°C/W

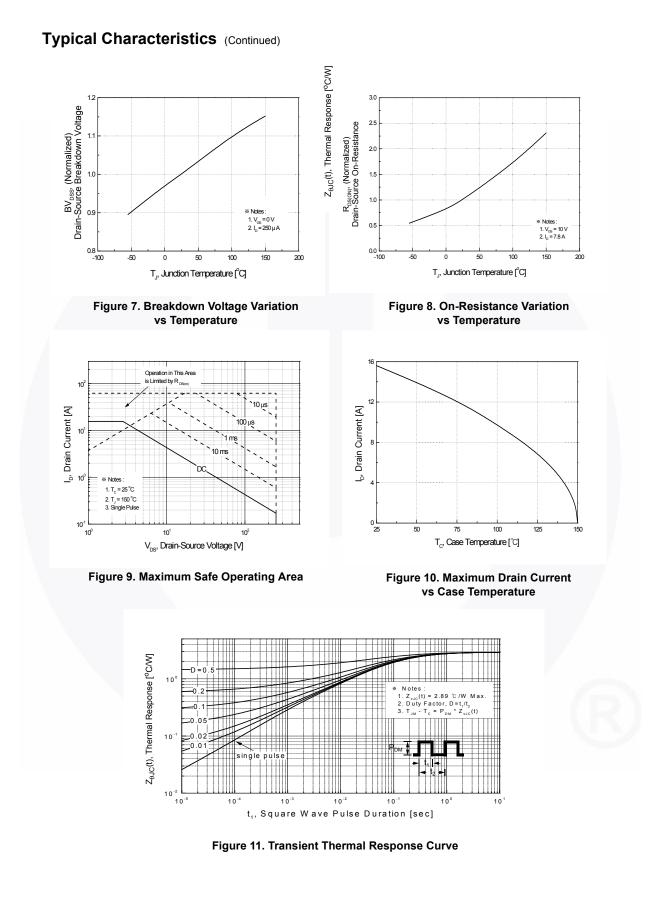
П
Q
Ť
Ť
<u> </u>
6
Z
6N25
Ċī.
0
<u> </u>
Ļ
Å
\simeq
ನ
¥
۲,
ē
<u> </u>
0
Ĩ
щ
ጔ
\leq
ō
ŏ
Ŷ
щ
-

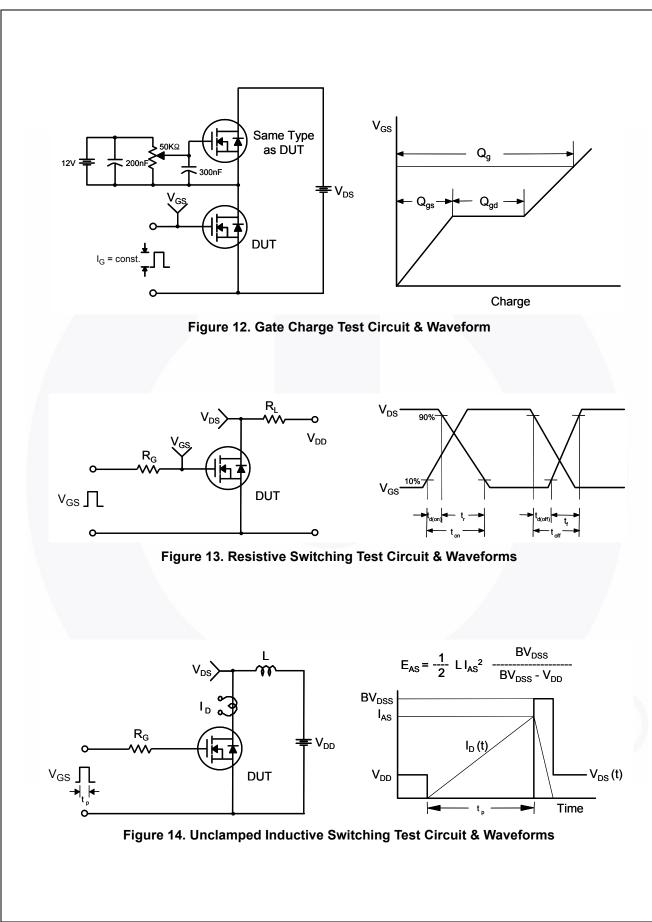
_

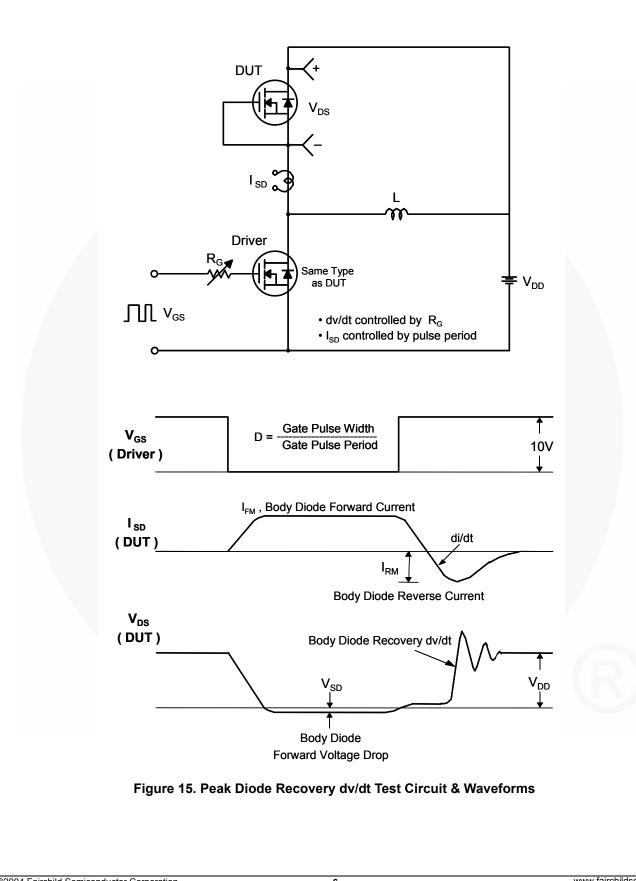
Device MarkingDeviceFQPF16N25CFQPF16N25C		Pack	age	Reel	Size	Tape Widt	h Qu	antity	
				be	N/A	50	50 units		
Electri	cal Charact	teristics $T_{\rm C}$ = 25°C ur	nless otherwise note	J.					
Symbol	1	Parameter	Test Cor			Min.	Тур.	Max.	Unit
Off Cha	aracteristics								
BV _{DSS}	1	reakdown Voltage	V _{GS} = 0 V, I _D = 25	Ο μΑ		250			V
ΔBV _{DSS}		age Temperature Coeffi-	00 0						-
$/ \Delta T_{J}$	cient	age remperature coem-	I _D = 250 μA, Refer	enced to 2	25°C		0.31		V/°C
1	Zoro Coto Volto	an Drain Current	V _{DS} = 250 V, V _{GS} = 0 V					10	μA
IDSS	Zero Gate Voltage Drain Current		V _{DS} = 200 V, T _C = 125°C					100	μA
I _{GSSF}	Gate-Body Leal	kage Current, Forward	V_{GS} = 30 V, V_{DS} =	0 V				100	nA
I _{GSSR}	Gate-Body Leal	kage Current, Reverse	V_{GS} = -30 V, V_{DS} =	= 0 V				-100	nA
On Cha	racteristics								
V _{GS(th)}	Gate Threshold	Voltage	$V_{DS} = V_{GS}, I_{D} = 25$	i0 μA		2.0		4.0	V
R _{DS(on)}	Static Drain-Sou On-Resistance	urce	V _{GS} = 10 V, I _D = 7	8 A			0.22	0.27	Ω
9 _{FS}	Forward Transo	conductance	V _{DS} = 40 V, I _D = 7	8 A			10.5		S
Dvnam	ic Characteri	stics							
C _{iss}	Input Capacitan		V _{DS} = 25 V, V _{GS} = 0 V, f = 1.0 MHz			830	1080	pF	
C _{oss}	Output Capacita	ance				170	220	pF	
C _{rss}	Reverse Transf	er Capacitance				68	89	pF	
Switch	ing Character	riation							
	ing Character Turn-On Delay						15	40	ns
t _{d(on)} t _r	Turn-On Rise T		V _{DD} = 125 V, I _D = 15.6 A,			130	270		
			V _{GS} = 10 V, R _G = 2	25 Ω	-				ns
t _{d(off)}	Turn-Off Delay		(Note 4)			135	280	ns	
t _f	Turn-Off Fall Tir				. ,		105	220	ns
Q _g	Total Gate Char	-	$V_{DS} = 200 \text{ V}, \text{ I}_{D} = 15.6 \text{ A},$ $V_{GS} = 10 \text{ V}$		-	41	53.5	nC	
Q _{gs}	Gate-Source Cl	-				5.6		nC	
Q _{gd}	Gate-Drain Cha	Irge			(Note 4)		22.7		nC
		Characteristics and		ngs					— —
I _S	Maximum Continuous Drain-Source Diode Forward Current						15.6	A	
I _{SM}		ed Drain-Source Diode For						62.4	A
V _{SD}		iode Forward Voltage	V _{GS} = 0 V, I _S = 15.6 A				1.5	V	
t _{rr}	Reverse Recov		V _{GS} = 0 V, I _S = 15.6 A,			260		ns	
Q _{rr}	Reverse Recov	ery Charge	dI _F / dt = 100 A/μs				2.47		μC

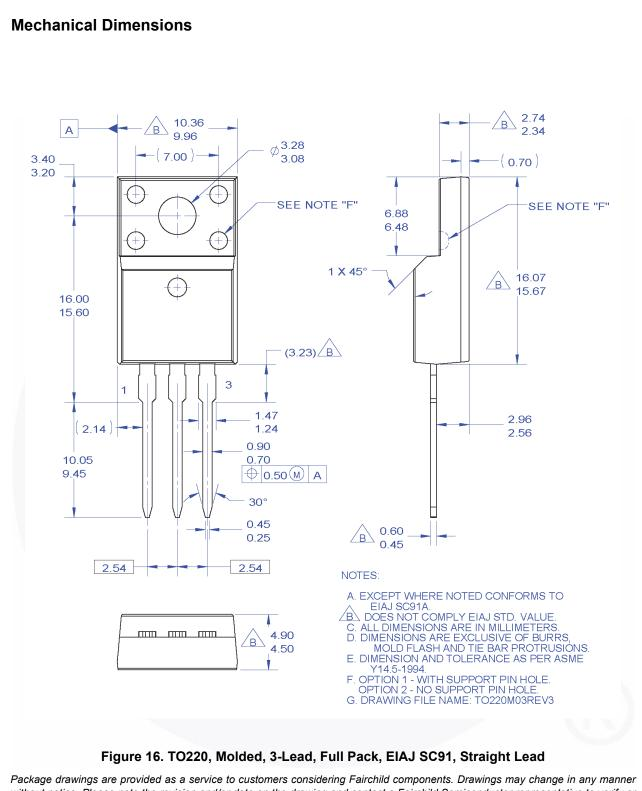
4. Essentially independent of operating temperature











without notice. Please note the revision and/or date on the drawing and contact a Fairchild Semiconductor representative to verify or obtain the most recent revision. Package specifications do not expand the terms of Fairchild's worldwide terms and conditions, specifically the warranty therein, which covers Fairchild products.

Always visit Fairchild Semiconductor's online packaging area for the most recent package drawings:

http://www.fairchildsemi.com/package/packageDetails.html?id=PN_TF220-003



SEMICONDUCTOR

TRADEMARKS

The following includes registered and unregistered trademarks and service marks, owned by Fairchild Semiconductor and/or its global subsidiaries, and is not intended to be an exhaustive list of all such trademarks.

intended to be an exhaustive list of	an such trauemarks.		
AccuPower™	F-PFS™		Sync-Lock™
AX-CAP [®] * BitSiC™ Build it Now™ CorePLUS™ CorePOWER™	FRFET [®] Global Power Resource SM Green Bridge™ Green FPS™ Green FPS™ e-Series™	O® PowerTrench [®] PowerXS™ Programmable Active Droop™ QFET [®]	SYSTEM ^{®*} TinyBoost [®] TinyBuck [®]
CorePOWER [™] <i>CROSSVOLT</i> [™] CTL [™] Current Transfer Logic [™] DEUXPEED [®] Dual Cool [™] EcoSPARK [®] EfficentMax [™] ESBC [™] Fairchild [®] Fairchild [®] Fairchild [®] Fairchild [®] FACT [®] FACT [®] FAST [®]	Gmax [™] GTO [™] IntelliMAX [™] ISOPLANAR [™] Marking Small Speakers Sound Lou and Better [™] MegaBuck [™] MICROCOUPLER [™] MicroPak [™]	QS™ Quiet Series™ RapidConfigure™ Saving our world, 1mW/W/kW at a time™ Signal/Vise™ SmartMax™ SMART START™ Solutions for Your Success™ SPM® STEALTH™ SuperFET® SuperSOT™-3 SuperSOT™-6	TinyCalc™ TinyLogic® TINYOPTO™ TinyPower™ TinyPWM™ TinyWire™ TranSiC™ TriFault Detect™ TRUECURRENT®* µSerDes™ WerDes™ UHC® Ultra FRFET™ UniFET™
FastvCore™ FETBench™ FPS™	OPTOLOGIC [®] OPTOPLANAR [®]	SuperSOT™-8 SupreMOS [®] SyncFET™	VCX™ VisualMax™ VoltagePlus™ XS™

*Trademarks of System General Corporation, used under license by Fairchild Semiconductor.

DISCLAIMER

FAIRCHILD SEMICONDUCTOR RESERVES THE RIGHT TO MAKE CHANGES WITHOUT FURTHER NOTICE TO ANY PRODUCTS HEREIN TO IMPROVE RELIABILITY, FUNCTION, OR DESIGN. FAIRCHILD DOES NOT ASSUME ANY LIABILITY ARISING OUT OF THE APPLICATION OR USE OF ANY PRODUCT OR CIRCUIT DESCRIBED HEREIN; NEITHER DOES IT CONVEY ANY LICENSE UNDER ITS PATENT RIGHTS, NOR THE RIGHTS OF OTHERS. THESE SPECIFICATIONS DO NOT EXPAND THE TERMS OF FAIRCHILD'S WORLDWIDE TERMS AND CONDITIONS, SPECIFICALLY THE WARRANTY THEREIN, WHICH COVERS THESE PRODUCTS.

LIFE SUPPORT POLICY FAIRCHILD'S PRODUCTS ARE NOT AUTHORIZED FOR USE AS CRITICAL COMPONENTS IN LIFE SUPPORT DEVICES OR SYSTEMS WITHOUT THE EXPRESS WRITTEN APPROVAL OF FAIRCHILD SEMICONDUCTOR CORPORATION.

As used here in:

- Life support devices or systems are devices or systems which, (a) are 1. intended for surgical implant into the body or (b) support or sustain life, and (c) whose failure to perform when properly used in accordance with instructions for use provided in the labeling, can be reasonably expected to result in a significant injury of the user.
- 2. A critical component in any component of a life support, device, or system whose failure to perform can be reasonably expected to cause the failure of the life support device or system, or to affect its safety or effectiveness.

ANTI-COUNTERFEITING POLICY

Fairchild Semiconductor Corporation's Anti-Counterfeiting Policy. Fairchild's Anti-Counterfeiting Policy is also stated on our external website, www.Fairchildsemi.com, under Sales Support.

Counterfeiting of semiconductor parts is a growing problem in the industry. All manufactures of semiconductor products are experiencing counterfeiting of their parts. Customers who inadvertently purchase counterfeit parts experience many problems such as loss of brand reputation, substandard performance, failed application, and increased cost of production and manufacturing delays. Fairchild is taking strong measures to protect ourselves and our customers from the proliferation of counterfeit parts. Fairchild strongly encourages customers to purchase Fairchild parts either directly from Fairchild or from Authorized Fairchild Distributors who are listed by country on our web page cited above. Products customers buy either from Fairchild directly or from Authorized Fairchild Distributors are genuine parts, have full traceability, meet Fairchild's quality standards for handing and storage and provide access to Fairchild's full range of up-to-date technical and product information. Fairchild and our Authorized Distributors will stand behind all warranties and will appropriately address and warranty issues that may arise. Fairchild will not provide any warranty coverage or other assistance for parts bought from Unauthorized Sources. Fairchild is committed to combat this global problem and encourage our customers to do their part in stopping this practice by buying direct or from authorized distributors.

PRODUCT STATUS DEFINITIONS Definition of Terms

Datasheet Identification	Product Status	Definition
Advance Information	Formative / In Design	Datasheet contains the design specifications for product development. Specifications may change in any manner without notice.
Preliminary	First Production	Datasheet contains preliminary data; supplementary data will be published at a later date. Fairchild Semiconductor reserves the right to make changes at any time without notice to improve design.
No Identification Needed	Full Production	Datasheet contains final specifications. Fairchild Semiconductor reserves the right to make changes at any time without notice to improve the design.
Obsolete	Not In Production	Datasheet contains specifications on a product that is discontinued by Fairchild Semiconductor. The datasheet is for reference information only.

ON Semiconductor and are trademarks of Semiconductor Components Industries, LLC dba ON Semiconductor or its subsidiaries in the United States and/or other countries. ON Semiconductor owns the rights to a number of patents, trademarks, copyrights, trade secrets, and other intellectual property. A listing of ON Semiconductor's product/patent coverage may be accessed at <u>www.onsemi.com/site/pdf/Patent-Marking.pdf</u>. ON Semiconductor reserves the right to make changes without further notice to any products herein. ON Semiconductor makes no warranty, representation or guarantee regarding the suitability of its products for any particular purpose, nor does ON Semiconductor assume any liability arising out of the application or use of any product or circuit, and specifically disclaims any and all liability, including without limitation special, consequential or incidental damages. Buyer is responsible for its products and applications using ON Semiconductor products, including compliance with all laws, regulations and safety requirements or standards, regardless of any support or applications information provided by ON Semiconductor. "Typical" parameters which may be provided in ON Semiconductor data sheets and/or specifications can and do vary in different applications and actual performance may vary over time. All operating parameters, including "Typicals" must be validated for each customer application by customer's technical experts. ON Semiconductor does not convey any license under its patent rights of others. ON Semiconductor products are not designed, intended, or authorized for use as a critical component in life support systems or any FDA Class 3 medical devices or medical devices with a same or similar classification in a foreign jurisdiction or any devices intended for implantation in the human body. Should Buyer purchase or use ON Semiconductor has against all claims, costs, damages, and expenses, and reasonable attorney fees arising out of, directly or indirectly, any claim of personal injury or death ass

PUBLICATION ORDERING INFORMATION

LITERATURE FULFILLMENT:

Literature Distribution Center for ON Semiconductor 19521 E. 32nd Pkwy, Aurora, Colorado 80011 USA Phone: 303-675-2175 or 800-344-3860 Toll Free USA/Canada Fax: 303-675-2176 or 800-344-3867 Toll Free USA/Canada Email: orderlit@onsemi.com N. American Technical Support: 800–282–9855 Toll Free USA/Canada Europe, Middle East and Africa Technical Support: Phone: 421 33 790 2910

Japan Customer Focus Center Phone: 81-3-5817-1050 ON Semiconductor Website: www.onsemi.com

Order Literature: http://www.onsemi.com/orderlit

For additional information, please contact your local Sales Representative

© Semiconductor Components Industries, LLC