

Is Now Part of



## **ON Semiconductor**®

# To learn more about ON Semiconductor, please visit our website at <u>www.onsemi.com</u>

Please note: As part of the Fairchild Semiconductor integration, some of the Fairchild orderable part numbers will need to change in order to meet ON Semiconductor's system requirements. Since the ON Semiconductor product management systems do not have the ability to manage part nomenclature that utilizes an underscore (\_), the underscore (\_) in the Fairchild part numbers will be changed to a dash (-). This document may contain device numbers with an underscore (\_). Please check the ON Semiconductor website to verify the updated device numbers. The most current and up-to-date ordering information can be found at <a href="mailto:www.onsemi.com">www.onsemi.com</a>. Please email any questions regarding the system integration to <a href="mailto:Fairchild\_questions@onsemi.com">Fairchild\_questions@onsemi.com</a>.

ON Semiconductor and the ON Semiconductor logo are trademarks of Semiconductor Components Industries, LLC dba ON Semiconductor or its subsidiaries in the United States and/or other countries. ON Semiconductor owns the rights to a number of patents, trademarks, copyrights, trade secrets, and other intellectual property. A listing of ON Semiconductor's product/patent coverage may be accessed at www.onsemi.com/site/pdf/Patent-Marking.pdf. ON Semiconductor reserves the right to make changes without further notice to any products herein. ON Semiconductor makes no warranty, representation or guarantee regarding the suitability of its products for any particular purpose, nor does ON Semiconductor assume any liability arising out of the application or use of any product or circuit, and specifically disclaims any and all liability, including without limitation special, consequential or incidental damages. Buyer is responsible for its products and applications using ON Semiconductor data sheets and/or specifications can and do vary in different applications and actual performance may vary over time. All operating parameters, including "Typicals" must be validated for each customer application by customer's technical experts. ON Semiconductor does not convey any license under its patent rights of others. ON Semiconductor products are not designed, intended, or authorized for use as a critical component in life support systems or any FDA Class 3 medical devices or medical devices with a same or similar classification in a foreign jurisdiction or unavteries, and distributors harmless against all claims, costs, damages, and expenses, and reasonable attorney fees arising out or i, directly or indirectly, any claim of personal injury or death associated with such unintended or unauthorized use, even if such claim alleges that ON Semiconductor was negligent regarding the design or manufacture of the part. ON Semiconductor and is officers, employees, uniotificated use, even if such claim any manner.



## FCD380N60E N-Channel SuperFET<sup>®</sup> II Easy-Drive MOSFET 600 V, 10.2 A, 380 mΩ

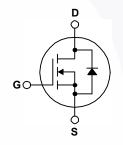
## Features

- 650 V @ T<sub>J</sub> = 150°C
- Typ. R<sub>DS(on)</sub> = 320 mΩ
- Ultra Low Gate Charge (Typ. Q<sub>g</sub> = 34 nC)
- Low Effective Output Capacitance (Typ. C<sub>oss(eff.)</sub> = 97 pF)
- 100% Avalanche Tested
- An Integrated Gate Resistor
- RoHS Compliant

## Description

SuperFET<sup>®</sup> II MOSFET is Fairchild Semiconductor's brand-new high voltage super-junction (SJ) MOSFET family that is utilizing charge balance technology for outstanding low on-resistance and lower gate charge performance. This technology is tailored to minimize conduction loss, provide superior switching performance, dv/dt rate and higher avalanche energy. Consequently, SuperFET II MOSFET easy-drive series offers slightly slower rise and fall times compared to the SuperFET II MOSFET series. Noted by the "E" part number suffix, this family helps manage EMI issues and allows for easier design implementation. For faster switching in applications where switching losses must be at an absolute minimum, please consider the Super-FET II MOSFET series.





### Absolute Maximum Ratings T<sub>C</sub> = 25°C unless otherwise noted.

Symbol	Parameter		FCD380N60E	Unit		
V <sub>DSS</sub>	Drain to Source Voltage			600	V	
V <sub>GSS</sub>	Cata ta Sauraa Maltaga	- DC		±20	V	
	Gate to Source Voltage	- AC	(f > 1 Hz)	±30	V	
I <sub>D</sub>	Drain Current	- Continuous (T <sub>C</sub> = 25 <sup>o</sup> C)		10.2		
		- Continuous (T <sub>C</sub> = 100 <sup>o</sup> C)		6.4	Α	
I <sub>DM</sub>	Drain Current	- Pulsed	(Note 1)	30.6	Α	
E <sub>AS</sub>	Single Pulsed Avalanche Energy (Note 2)		211.6	mJ		
I <sub>AR</sub>	Avalanche Current (Note 1)		2.3	Α		
E <sub>AR</sub>	Repetitive Avalanche Energy (Note 1)		1.06	mJ		
dv/dt	MOSFET dv/dt	100	V/ns			
	Peak Diode Recovery dv/dt (Note 3)			20		
P <sub>D</sub>	Dewer Dissinction	$(T_{\rm C} = 25^{\rm o}{\rm C})$		106	W	
	Power Dissipation	- Derate Above 25°C		0.85	W/ºC	
T <sub>J</sub> , T <sub>STG</sub>	Operating and Storage Temperature Range		-55 to +150	°C		
TL	Maximum Lead Temperature	for Soldering, 1/8" from Case for 5	Seconds	300	°C	

## Thermal Characteristics

Symbol	Parameter	FCD380N60E	Unit	
$R_{ extsf{ heta}JC}$	Thermal Resistance, Junction to Case, Max. 1.18			
$R_{ extsf{ heta}JA}$	Thermal Resistance, Junction to Ambient, Max. 100			

December 2013

	nber	Top Mark	Package	ge Packing Method Reel Size		Тар	e Width	Qua	ntity
FCD380N	160E	FCD380N60E	DPAK	Tape and Reel	330 mm	1	6 mm	2500 units	
Electrica	l Chara	acteristics T <sub>C</sub> = 2	25°C unless c	therwise noted.					
Symbol		Parameter		Test Conditio	ons	Min.	Тур.	Max.	Unit
Off Charac	teristics	3							
	Drain to Source Breakdown Voltage Breakdown Voltage Temperature Coefficient Drain to Source Avalanche Breakdown Voltage		taga	V <sub>GS</sub> = 0 V, I <sub>D</sub> = 10 mA, T <sub>J</sub> = 25°C		600	-	-	v
BV <sub>DSS</sub>			laye	$V_{GS}$ = 0 V, I <sub>D</sub> = 10 mA, T <sub>J</sub> = 150°C		650	-	-	v
ΔBV <sub>DSS</sub> / ΔT <sub>J</sub>			e	$I_D = 10$ mA, Referenced to 25°C		-	0.67	-	V/ºC
BV <sub>DS</sub>			akdown	V <sub>GS</sub> = 0 V, I <sub>D</sub> = 10 A		-	700	-	V
Toro		ero Gate Voltage Drain Current		$V_{DS}$ = 480 V, $V_{GS}$ = 0 V		-	-	5	Δ
DSS				V <sub>DS</sub> = 480 V, T <sub>C</sub> = 125°C		-	-	20	μA
GSS	Gate to Body Leakage Current			$V_{GS} = \pm 20 \text{ V}, \text{ V}_{DS} = 0 \text{ V}$		-	-	±100	nA
On Charac	teristics	5							
V <sub>GS(th)</sub>	Gate Th	reshold Voltage		V <sub>GS</sub> = V <sub>DS</sub> , I <sub>D</sub> = 250 μA		2.5	-	3.5	V
R <sub>DS(on)</sub>		rain to Source On Resis	stance	$V_{GS} = 10 \text{ V}, \text{ I}_{D} = 5 \text{ A}$		-	0.32	0.38	Ω
9FS	Forward Transconductance			$V_{DS} = 20 \text{ V}, \text{ I}_{D} = 5 \text{ A}$		-	10	-	S
Dynamic C	haracte	ristics							
C <sub>iss</sub>	-	pacitance				-	1330	1770	pF
C <sub>oss</sub>	Output C	Capacitance		$V_{DS} = 25 V, V_{GS} = 0 V,$ f = 1 MHz		-	945	1260	pF
C <sub>rss</sub>	Reverse	Transfer Capacitance				-	60	90	pF
C <sub>oss</sub>	Output Capacitance			V <sub>DS</sub> = 380 V, V <sub>GS</sub> = 0 V, f = 1 MHz		-	25	-	pF
C <sub>oss(eff.)</sub>	Effective Output Capacitance			$V_{DS} = 0 V$ to 480 V, $V_{GS} = 0 V$		-	97	-	pF
Q <sub>g(tot)</sub>	Total Gat	te Charge at 10V	Charge at 10V $V_{DS} = 380 \text{ V}, \text{ I}_{D} = 5 \text{ A},$			-	34	45	nC
Q <sub>gs</sub>	Gate to Source Gate Charge			V <sub>GS</sub> = 10 V (Note 4) f = 1 MHz		-	5.3	-	nC
Q <sub>gd</sub>	Gate to I	Gate to Drain "Miller" Charge				-	13	-	nC
ESR	Equivalent Series Resistance					-	6	-	Ω
Switching	Charact	eristics							
d(on)		Delay Time				-	17	44	ns
tr	Turn-On Rise Time Turn-Off Delay Time			$V_{DD}$ = 380 V, I <sub>D</sub> = 5 A, $V_{GS}$ = 10 V, R <sub>G</sub> = 4.7 $\Omega$		-	9	28	ns
d(off)						-	64	138	ns
t <sub>f</sub>	-	Fall Time		(Note 4)		-	10	30	ns
Drain-Sou	rce Diod	e Characteristics					1		
I <sub>S</sub>	-	n Continuous Drain to S		Forward Current		-	-	10.2	А
I <sub>SM</sub>		n Pulsed Drain to Sourc				-	-	30.6	A
V <sub>SD</sub>	Drain to Source Diode Forward Voltage		Voltage	$V_{GS} = 0V, I_{SD} = 5 A$		-	-	1.2	V
	Reverse	Recovery Time		$V_{GS} = 0V, I_{SD} = 5 A,$		-	240	-	ns
·rr	Reverse	Recovery Charge		$dI_{F}/dt = 100 \text{ A/}\mu\text{s}$		-	3	-	μC

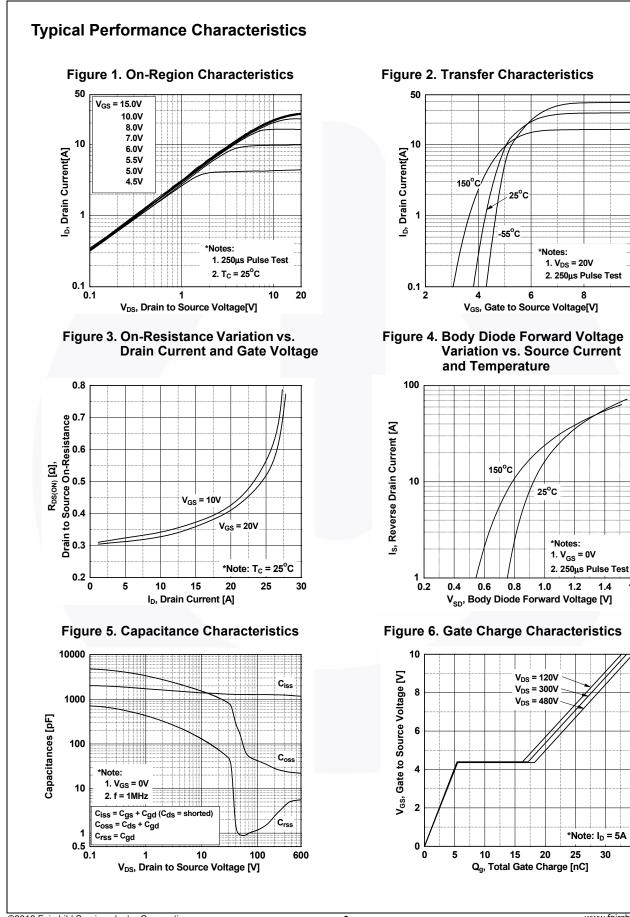
8

1.2

1.4

1.6

10



#### ©2012 Fairchild Semiconductor Corporation FCD380N60E Rev. C2

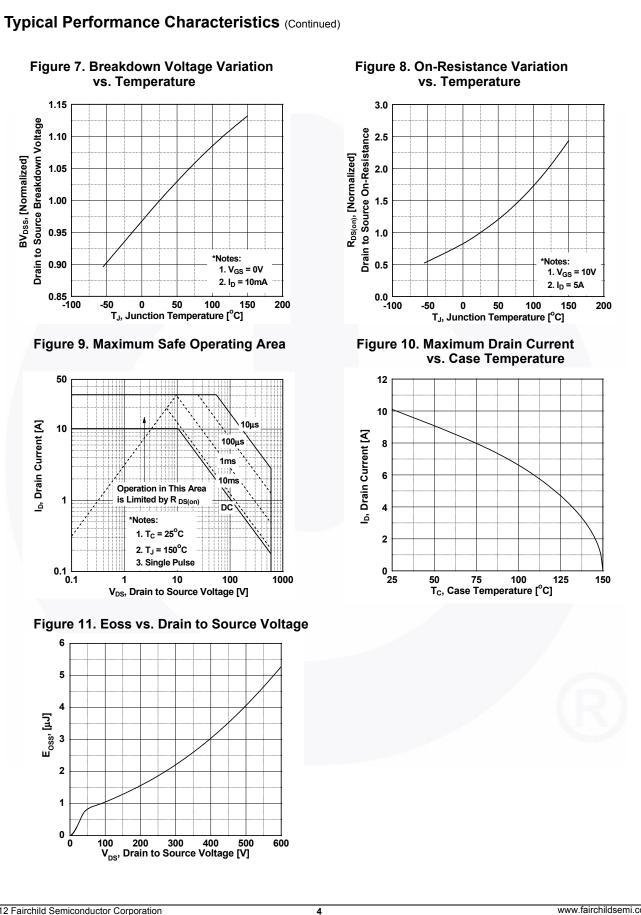
www.fairchildsemi.com

35

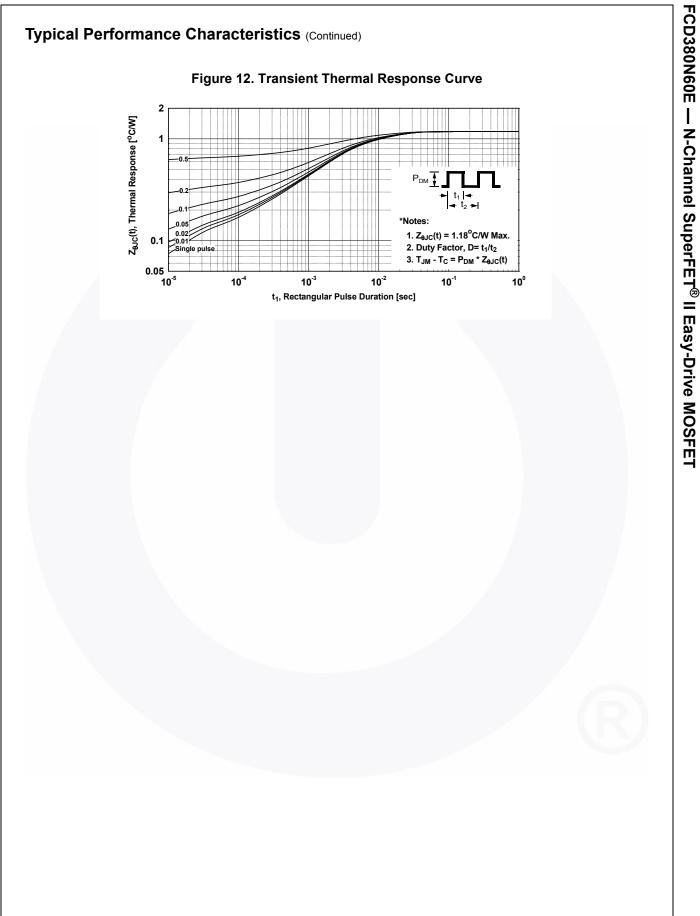
\*Note: I<sub>D</sub> = 5A

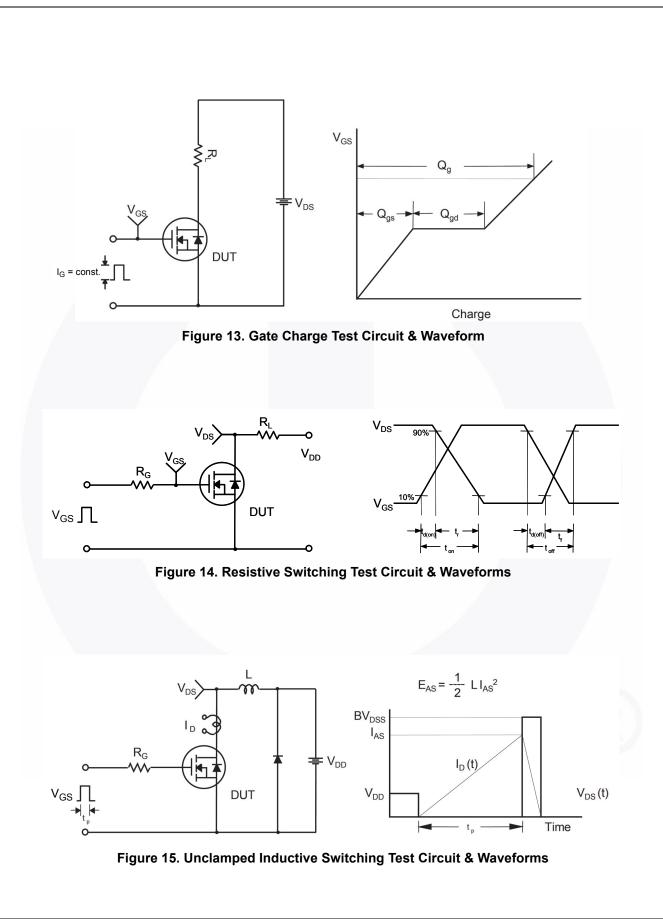
30

25



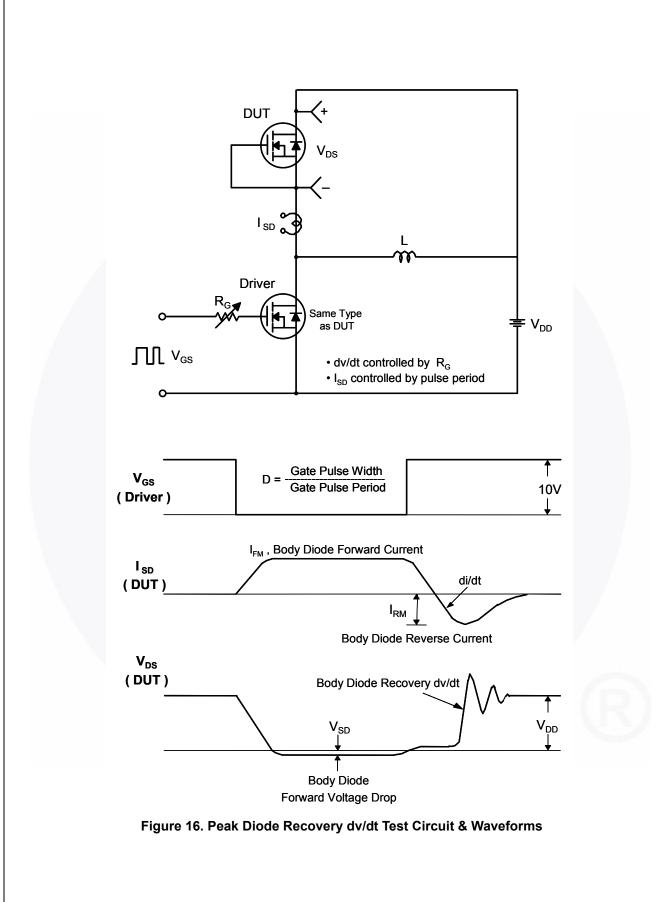
FCD380N60E — N-Channel SuperFET<sup>®</sup> II Easy-Drive MOSFET

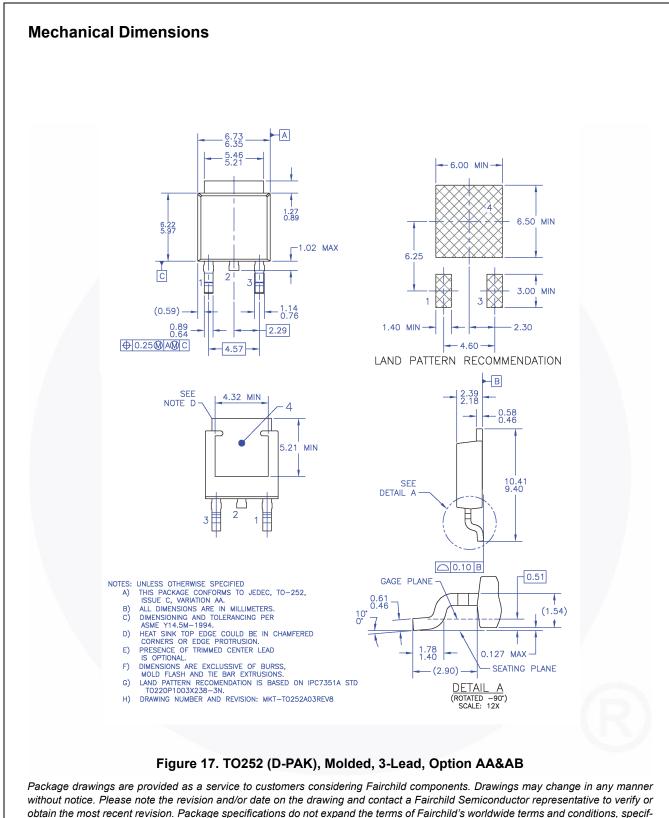




FCD380N60E — N-Channel SuperFET<sup>®</sup> II Easy-Drive MOSFET

6





ically the warranty therein, which covers Fairchild products.

Always visit Fairchild Semiconductor's online packaging area for the most recent package drawings:

http://www.fairchildsemi.com/package/packageDetails.html?id=PN\_TT252-003

FCD380N60E — N-Channel SuperFET<sup>®</sup> II Easy-Drive MOSFET



SEMICONDUCTOR

#### TRADEMARKS

The following includes registered and unregistered trademarks and service marks, owned by Fairchild Semiconductor and/or its global subsidiaries, and is not intended to be an exhaustive list of all such trademarks.

AccuPower™	F-PFS™	
AX-CAP <sup>®</sup> *	FRFET®	®
BitSiC™	Global Power Resource <sup>SM</sup>	PowerTrench <sup>®</sup>
Build it Now™	GreenBridge™	PowerXS™
CorePLUS™	Green FPS™	Programmable Active Droop™
CorePOWER™	Green FPS™ e-Series™	QFET®
CROSSVOLT™	Gmax™	QS™
CTL™	GTO™	Quiet Series™
Current Transfer Logic™	IntelliMAX™	RapidConfigure™
DEUXPEED®	ISOPLANAR™	
Dual Cool™	Marking Small Speakers Sound Louder	
EcoSPARK <sup>®</sup>	and Better™	Saving our world, 1mW/W/kW at a time™
EfficentMax™	MegaBuck™	SignalWise™
ESBC™	MICROCOUPLER™	SmartMax™
<b>e</b>	MicroFET™	SMART START™
<i>+</i> .	MicroPak™	Solutions for Your Success™
Fairchild®	MicroPak2™	SPM®
Fairchild Semiconductor <sup>®</sup>	MillerDrive™	STEALTH™
FACT Quiet Series™	MotionMax™	SuperFET <sup>®</sup>
FACT <sup>®</sup>	mWSaver®	SuperSOT™-3
FAST <sup>®</sup>	OptoHiT™ OptoLoolo®	SuperSOT™-6
FastvCore™	OPTOLOGIC <sup>®</sup>	SuperSOT™-8
FETBench™	OPTOPLANAR®	SupreMOS®
FPS™		SyncFET™

\*Trademarks of System General Corporation, used under license by Fairchild Semiconductor.

#### DISCLAIMER

FAIRCHILD SEMICONDUCTOR RESERVES THE RIGHT TO MAKE CHANGES WITHOUT FURTHER NOTICE TO ANY PRODUCTS HEREIN TO IMPROVE RELIABILITY, FUNCTION, OR DESIGN. FAIRCHILD DOES NOT ASSUME ANY LIABILITY ARISING OUT OF THE APPLICATION OR USE OF ANY PRODUCT OR CIRCUIT DESCRIBED HEREIN; NEITHER DOES IT CONVEY ANY LICENSE UNDER ITS PATENT RIGHTS, NOR THE RIGHTS OF OTHERS. THESE SPECIFICATIONS DO NOT EXPAND THE TERMS OF FAIRCHILD'S WORLDWIDE TERMS AND CONDITIONS, SPECIFICALLY THE WARRANTY THEREIN, WHICH COVERS THESE PRODUCTS.

LIFE SUPPORT POLICY FAIRCHILD'S PRODUCTS ARE NOT AUTHORIZED FOR USE AS CRITICAL COMPONENTS IN LIFE SUPPORT DEVICES OR SYSTEMS WITHOUT THE EXPRESS WRITTEN APPROVAL OF FAIRCHILD SEMICONDUCTOR CORPORATION.

As used here in:

- Life support devices or systems are devices or systems which, (a) are 1. intended for surgical implant into the body or (b) support or sustain life, and (c) whose failure to perform when properly used in accordance with instructions for use provided in the labeling, can be reasonably expected to result in a significant injury of the user.
- 2. A critical component in any component of a life support, device, or system whose failure to perform can be reasonably expected to cause the failure of the life support device or system, or to affect its safety or effectiveness.

Sync-Lock™ **E**SYSTEM<sup>®\*</sup> GENERAL

TinyBoost<sup>®</sup>

TinyBuck®

TinyCalc™

TinyLogic® TINYOPTO™

TinvPower™

TinyPWM™

TinyWire™

TranSiC™

Ultra FRFET™

VisualMax™

VoltagePlus™

UHC®

VCX™

XS™

UniFFT™

TriFault Detect™

TRUECURRENT®\* µSerDes™

#### ANTI-COUNTERFEITING POLICY

Fairchild Semiconductor Corporation's Anti-Counterfeiting Policy. Fairchild's Anti-Counterfeiting Policy is also stated on our external website, www.Fairchildsemi.com, under Sales Support.

Counterfeiting of semiconductor parts is a growing problem in the industry. All manufactures of semiconductor products are experiencing counterfeiting of their parts. Customers who inadvertently purchase counterfeit parts experience many problems such as loss of brand reputation, substandard performance, failed application, and increased cost of production and manufacturing delays. Fairchild is taking strong measures to protect ourselves and our customers from the proliferation of counterfeit parts. Fairchild strongly encourages customers to purchase Fairchild parts either directly from Fairchild or from Authorized Fairchild Distributors who are listed by country on our web page cited above. Products customers buy either from Fairchild directly or from Authorized Fairchild Distributors are genuine parts, have full traceability, meet Fairchild's quality standards for handing and storage and provide access to Fairchild's full range of up-to-date technical and product information. Fairchild and our Authorized Distributors will stand behind all warranties and will appropriately address and warranty issues that may arise. Fairchild will not provide any warranty coverage or other assistance for parts bought from Unauthorized Sources. Fairchild is committed to combat this global problem and encourage our customers to do their part in stopping this practice by buying direct or from authorized distributors.

#### PRODUCT STATUS DEFINITIONS Definition of Terms

Datasheet Identification	Product Status	Definition
Advance Information	Formative / In Design	Datasheet contains the design specifications for product development. Specifications may change in any manner without notice.
Preliminary	First Production	Datasheet contains preliminary data; supplementary data will be published at a later date. Fairchild Semiconductor reserves the right to make changes at any time without notice to improve design.
No Identification Needed Full Production		Datasheet contains final specifications. Fairchild Semiconductor reserves the right to make changes at any time without notice to improve the design.
Obsolete	Not In Production	Datasheet contains specifications on a product that is discontinued by Fairchild Semiconductor. The datasheet is for reference information only.

ON Semiconductor and are trademarks of Semiconductor Components Industries, LLC dba ON Semiconductor or its subsidiaries in the United States and/or other countries. ON Semiconductor owns the rights to a number of patents, trademarks, copyrights, trade secrets, and other intellectual property. A listing of ON Semiconductor's product/patent coverage may be accessed at <u>www.onsemi.com/site/pdf/Patent-Marking.pdf</u>. ON Semiconductor reserves the right to make changes without further notice to any products herein. ON Semiconductor makes no warranty, representation or guarantee regarding the suitability of its products for any particular purpose, nor does ON Semiconductor assume any liability arising out of the application or use of any product or circuit, and specifically disclaims any and all liability, including without limitation special, consequential or incidental damages. Buyer is responsible for its products and applications using ON Semiconductor products, including compliance with all laws, regulations and safety requirements or standards, regardless of any support or applications information provided by ON Semiconductor. "Typical" parameters which may be provided in ON Semiconductor data sheets and/or specifications can and do vary in different applications and actual performance may vary over time. All operating parameters, including "Typicals" must be validated for each customer application by customer's technical experts. ON Semiconductor does not convey any license under its patent rights of others. ON Semiconductor products are not designed, intended, or authorized for use as a critical component in life support systems or any FDA Class 3 medical devices or medical devices with a same or similar classification in a foreign jurisdiction or any devices intended for implantation in the human body. Should Buyer purchase or use ON Semiconductor has against all claims, costs, damages, and expenses, and reasonable attorney fees arising out of, directly or indirectly, any claim of personal injury or death ass

### PUBLICATION ORDERING INFORMATION

#### LITERATURE FULFILLMENT:

Literature Distribution Center for ON Semiconductor 19521 E. 32nd Pkwy, Aurora, Colorado 80011 USA Phone: 303-675-2175 or 800-344-3860 Toll Free USA/Canada Fax: 303-675-2176 or 800-344-3867 Toll Free USA/Canada Email: orderlit@onsemi.com N. American Technical Support: 800–282–9855 Toll Free USA/Canada Europe, Middle East and Africa Technical Support: Phone: 421 33 790 2910

Japan Customer Focus Center Phone: 81-3-5817-1050 ON Semiconductor Website: www.onsemi.com

Order Literature: http://www.onsemi.com/orderlit

For additional information, please contact your local Sales Representative

© Semiconductor Components Industries, LLC