

# WQFN24, 4x4, 0.5P CASE 510BP ISSUE O

### **DATE 03 FEB 2016**

- NOTES:
  1. DIMENSIONING AND TOLERANCING PER ASME
- Y14.5M, 1994.
  2. CONTROLLING DIMENSION: MILLIMETERS.
- 2. CONTHOLLING DIMENSION: MILLIME 1EHS.
  3. DIMENSION & APPLIES TO PLATED TERMINAL
  AND IS MEASURED BETWEEN 0.25 AND 0.30 MM
  FROM THE TERMINAL TIP.
  4. COPLANARITY APPLIES TO THE EXPOSED PAD
  AS WELL AS THE TERMINALS.

	MILLIMETERS		
DIM	MIN	MAX	
Α	0.70	0.80	
A1	0.00	0.05	
A3	0.20 REF		
b	0.20	0.30	
D	3.90	4.10	
D2	2.44	2.64	
Е	3.90	4.10	
E2	2.44	2.64	
е	0.50 BSC		
L	0.30	0.50	

# **GENERIC MARKING DIAGRAM\***



XXXXXX= Specific Device Code

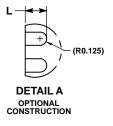
= Assembly Location Α

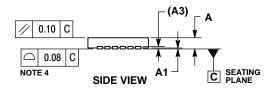
L = Wafer Lot = Year = Work Week W = Pb-Free Package

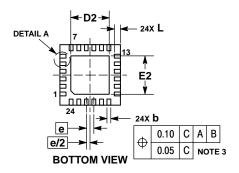
(Note: Microdot may be in either location)

\*This information is generic. Please refer to device data sheet for actual part marking. Pb-Free indicator, "G" or microdot " ■", may or may not be present.

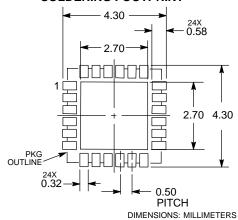
# AB PIN ONE REFERENCE 2X \( \times \) 0.10 \( \times \) 2X | $\bigcirc$ | 0.10 | C | **TOP VIEW**







### **SOLDERING FOOTPRINT\***



\*For additional information on our Pb-Free strategy and soldering details, please download the ON Semiconductor Soldering and Mounting Techniques Reference Manual, SOLDERRM/D.

DOCUMENT NUMBER:	98AON08748G	Electronic versions are uncontrolled except when	
STATUS:	ON SEMICONDUCTOR STANDARD	accessed directly from the Document Repository. Printed versions are uncontrolled except when stamped "CONTROLLED COPY" in red.	
NEW STANDARD:			
DESCRIPTION:	WQFN24, 4X4, 0.5P	PAGE 1 OF 2	



<b>DOCUMENT NUMBER:</b>				
98AON08748G				

PAGE 2 OF 2

ISSUE	REVISION	DATE
0	THIS IS A CUSTOM VERSION OF CASE 510BC TO MEET CUSTOMER'S SPECIAL REQUIREMENT OF LEAD CONSTRUCTION OPTION. REQ. BY J. LIU.	03 FEB 2016

ON Semiconductor and are registered trademarks of Semiconductor Components Industries, LLC (SCILLC). SCILLC reserves the right to make changes without further notice to any products herein. SCILLC makes no warranty, representation or guarantee regarding the suitability of its products for any particular purpose, nor does SCILLC assume any liability arising out of the application or use of any product or circuit, and specifically disclaims any and all liability, including without limitation special, consequential or incidental damages. "Typical" parameters which may be provided in SCILLC data sheets and/or specifications can and do vary in different applications and actual performance may vary over time. All operating parameters, including "Typicals" must be validated for each customer application by customer's technical experts. SCILLC does not convey any license under its patent rights nor the rights of others. SCILLC products are not designed, intended, or authorized for use as components in systems intended for surgical implant into the body, or other applications intended to support or sustain life, or for any other application in which the failure of the SCILLC product could create a situation where personal injury or death may occur. Should Buyer purchase or use SCILLC products for any such unintended or unauthorized application, Buyer shall indemnify and hold SCILLC and its officers, employees, subsidiaries, affiliates, and distributors harmless against all claims, costs, damages, and expenses, and reasonable attorney fees arising out of, directly or indirectly, any claim of personal injury or death associated with such unintended or unauthorized use, even if such claim alleges that SCILLC was negligent regarding the design or manufacture of the part. SCILLC is an Equal Opportunity/Affirmative Action Employer. This literature is subject to all applicable copyright laws and is not for resale in any manner.