


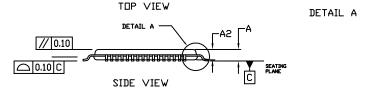
TQFP64 EP, 10x10

CASE 136AC ISSUE A

DATE 14 SEP 2020



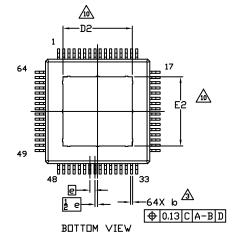
-L2

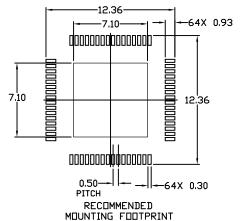


NUTE 8

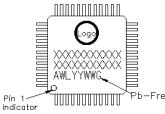
-D1

	MILLIMETERS			
DIM	MIN.	N□M.	MAX.	
Α			1.20	
A1	0.05		0.15	
A2	0.95	1.00	1.05	
b	0.17	0.22	0.27	
c	0.09		0.20	
D	11.80	12.00	12.20	
D1	9.80	10.00	10.20	
D2	6.54	6.64	6.74	
Ε	11.80	12.00	12.20	
E1	9.80	10.00	10.20	
E2	6.54	6.64	6.74	
e	0.50 BSC			
L	0.45	0.60	0.75	
L2	0.25 REF			
М	0*		7*	





GENERIC MARKING DIAGRAM*



XXXX = Specific Device Code

A = Assembly Location

WL = Wafer Lot YY = Year

WW = Work Week
G = Pb-Free Package

**For additional information on our Pb-Free strategy and soldering details, please download the IDN Semiconductor Soldering and Mounting Techniques Reference Manual, SDLDERRM/D.

*This information is generic. Please refer to device data sheet for actual part marking. Pb-Free indicator, "G" or microdot "•", may or may not be present. Some products may not follow the Generic Marking.

DOCUMENT NUMBER:	98AON31540E	Electronic versions are uncontrolled except when accessed directly from the Document Repository. Printed versions are uncontrolled except when stamped "CONTROLLED COPY" in red.		
DESCRIPTION:	TQFP64 EP, 10X10		PAGE 1 OF 1	

onsemi and ONSEMI are trademarks of Semiconductor Components Industries, LLC dba onsemi or its subsidiaries in the United States and/or other countries. onsemi reserves the right to make changes without further notice to any products herein. onsemi makes no warranty, representation or guarantee regarding the suitability of its products for any particular purpose, nor does onsemi assume any liability arising out of the application or use of any product or circuit, and specifically disclaims any and all liability, including without limitation special, consequential or incidental damages. onsemi does not convey any license under its patent rights nor the rights of others.