onsemi

Plastic Infrared Light Emitting Diode

QEE113

Description

The QEE113 is a 940 nm GaAs LED encapsulated in a medium wide angle, plastic sidelooker package.

Features

- $\lambda = 940 \text{ nm}$
- Package Type = Sidelooker
- Chip Material = GaAs
- Matched Photosensor: QSE113
- Medium Wide Emission Angle, 50°
- Package Material: Clear Epoxy
- High Output Power
- Gray Dot Marking on the Top Side
- This is a Pb–Free Device

ABSOLUTE MAXIMUM RATINGS (T_A = 25°C unless otherwise noted)

Symbol	Parameter	Value	Unit
T _{OPR}	Operating Temperature	g Temperature -40 to +100	
T _{STG}	Storage Temperature -40 to +100		°C
T _{SOL-I}	ISoldering Temperature (Iron)240 for 5(Note 2), (Note 3), (Note 4)		°C
T _{SOL-F}	Soldering Temperature (Flow) (Note 2), (Note 3)	260 for 10 s	°C
١ _F	Continuous Forward Current	50	mA
V _R	Reverse Voltage 5		V
PD	Power Dissipation (Note 1)	100	mW

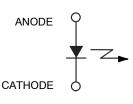
Stresses exceeding those listed in the Maximum Ratings table may damage the device. If any of these limits are exceeded, device functionality should not be assumed, damage may occur and reliability may be affected.

2. RMA flux is recommended.

- 3. Methanol or Isopropyl alcohols are recommended as cleaning agents.
- 4. Soldering iron 1/16" (1.6 mm) minimum from housing.

SIDELOOKER EMITTER CASE 100CJ





ORDERING INFORMATION

Device	Package	Shipping [†]
QEE113	SIDELOOKER EMITTER (Pb-Free)	500 units / Bulk Bag
QEE113E3R0	SIDELOOKER EMITTER (Pb-Free)	2000 units / Tape & Reel

[†]For information on tape and reel specifications, including part orientation and tape sizes, please refer to our Tape and Reel Packaging Specification Brochure, <u>BRD8011/D</u>.

^{1.} Derate power dissipation linearly 1.33 mW/°C above 25°C.

QEE113

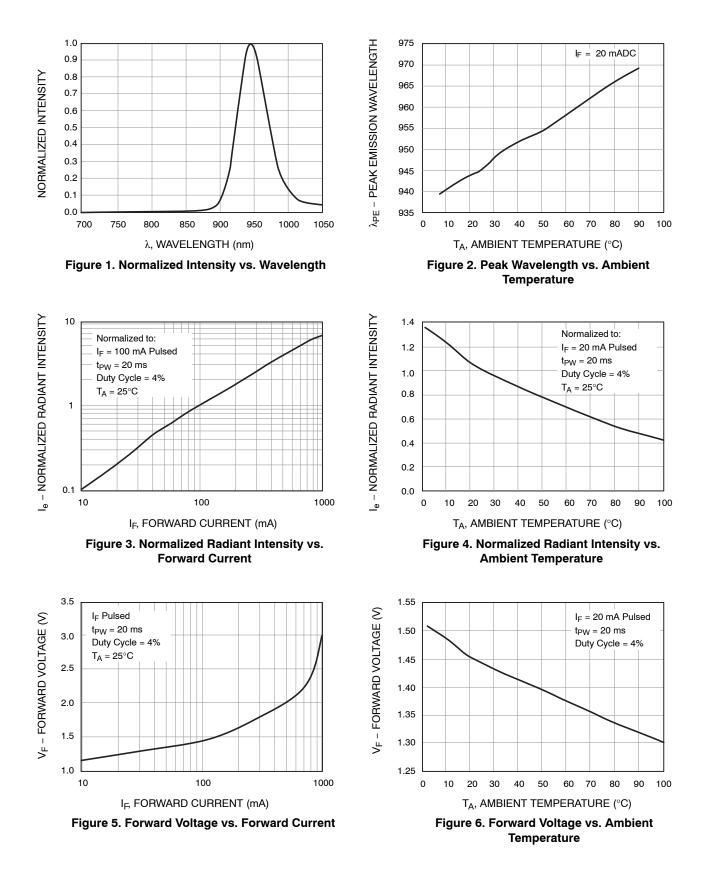
Symbol	Parameter	Conditions	Min	Тур	Max	Unit
λ_{PE}	Peak Emission Wavelength	I _F = 20 mA	-	945	-	nm
TC_{λ}	Temperature Coefficient		-	0.3	-	nm/°C
2\Theta ¹ /2	Emission Angle	I _F = 100 mA	-	50	-	0
V _F	Forward Voltage	I _F = 100 mA, tp = 20 ms	-	-	1.5	V
TC _{VF}	Temperature Coefficient		-	-2	-	mV/°C
I _R	Reverse Current	V _R = 5 V	-	-	10	μA
Ι _Ε	Radiant Intensity	I _F = 100 mA, tp = 20 ms	3	7.5	12	mW/sr
TCIE	Temperature Coefficient		-	-0.7	-	%/°C
t _r	Rise Time	I _F = 100 mA	-	800	-	ns
t _f	Fall Time]	-	800	-	ns
Cj	Junction Capacitance	V _R = 0 V	-	14	_	pF

ELECTRICAL / OPTICAL CHARACTERISTICS (T_A = 25° C unless otherwise noted)

Product parametric performance is indicated in the Electrical Characteristics for the listed test conditions, unless otherwise noted. Product performance may not be indicated by the Electrical Characteristics if operated under different conditions.

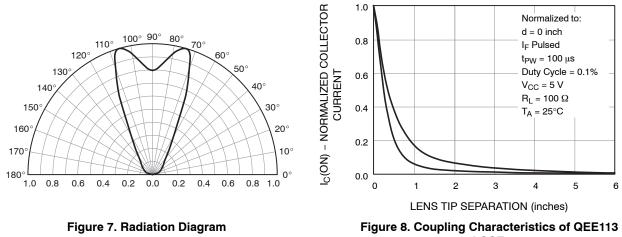
QEE113

TYPICAL PERFORMANCE CHARACTERISTICS



QEE113

TYPICAL PERFORMANCE CHARACTERISTICS (continued)



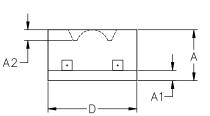
and QSE113

MECHANICAL CASE OUTLINE PACKAGE DIMENSIONS

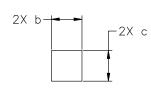
onsemi

DATE 26 FEB 2024

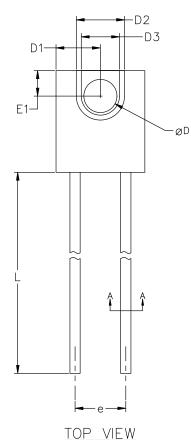




END VIEW



SIDELOOKER 4.44x5.08x2.54, 2.54P CASE 100CJ ISSUE A



DIMENSION (MILLIMETERS)				
	MIN	NOM	MAX	
А	2.41	2.54	2.67	
A1	0.38	0.51	0.64	
A2	0.48	0.53	0.58	
A3	0.64	0.76	0.89	
b	0.51	0.57	0.61	
с	0.51	0.57	0.61	
D	4.32	4.44	4.57	
D1	2.16	2.21	2.29	
D2	2.29	2.41	2.54	
D3	1.78	1.91	2.03	
E	4.83	5.08	5.33	
E1	1.14	1.27	1.40	
е	2.41	2.54	2.67	
øD	1.52	1.65	1.78	
L	12.70	13.46		

NOTES:

- 1. DIMENSIONING AND TOLERANCING AS PER ASMEY14.5M, 2018.
- 2. CONTROLLING DIMENSION: MILLIMETERS.

DOCUMENT NUMBER:	98AON13428G	Electronic versions are uncontrolled except when accessed directly from the Document Repository. Printed versions are uncontrolled except when stamped "CONTROLLED COPY" in red.				
DESCRIPTION:	SIDELOOKER 4.44x5.08x2.54, 2.54P		PAGE 1 OF 1			
onsemi and ONSEMi. are trademarks of Semiconductor Components Industries, LLC dba onsemi or its subsidiaries in the United States and/or other countries. onsemi reserves the right to make changes without further notice to any products herein. onsemi makes no warranty, representation or guarantee regarding the suitability of its products for any particular purpose, nor does onsemi assume any liability arising out of the application or use of any product or circuit, and specifically disclaims any and all liability, including without limitation special, consequential or incidental damages. onsemi does not convey any license under its patent rights nor the rights of others.						

© Semiconductor Components Industries, LLC, 2019

onsemi, ONSEMI, and other names, marks, and brands are registered and/or common law trademarks of Semiconductor Components Industries, LLC dba "onsemi" or its affiliates and/or subsidiaries in the United States and/or other countries. onsemi owns the rights to a number of patents, trademarks, copyrights, trade secrets, and other intellectual property. A listing of onsemi's product/patent coverage may be accessed at <u>www.onsemi.com/site/pdf/Patent_Marking.pdf</u>. onsemi reserves the right to make changes at any time to any products or information herein, without notice. The information herein is provided "as-is" and onsemi makes no warranty, representation or guarantee regarding the accuracy of the information, product features, availability, functionality, or suitability of its products for any particular purpose, nor does onsemi assume any liability arising out of the application or use of any product or circuit, and specifically disclaims any and all liability, including without limitation special, consequential or indental damages. Buyer is responsible for its products and applications using onsemi products, including compliance with all laws, regulations and safety requirements or standards, regardless of any support or applications information provided by onsemi. "Typical" parameters which may be provided in onsemi data sheets and/or specifications can and do vary in different applications and actual performance may vary over time. All operating parameters, including "Typicals" must be validated for each customer application by customer's technical experts. onsemi does not convey any license under any of its intellectual property rights nor the rights of others. onsemi products are not designed, intended, or authorized for use as a critical component in life support systems or any FDA Class 3 medical devices or medical devices with a same or similar classification. Buyer shall indemnify and hold onsemi and its officers, employees, subsidiaries, affiliates, and distributors harmless against all claims, costs,

ADDITIONAL INFORMATION

TECHNICAL PUBLICATIONS:

Technical Library: www.onsemi.com/design/resources/technical-documentation onsemi Website: www.onsemi.com

ONLINE SUPPORT: <u>www.onsemi.com/support</u> For additional information, please contact your local Sales Representative at <u>www.onsemi.com/support/sales</u>